

2019 Community Health Needs Assessment

Kaiser Foundation Hospital: San José

License number: 070000117

Approved by Kaiser Foundation Hospital Board of Directors' Community Health Committee

September 16, 2019



Kaiser Permanente Northern California Region Community Benefit CHNA Report for KFH-San José

\sim		
Co	nto	nte
\mathbf{C}	ш	ยนอ

I. Introduction/background	1
A. About Kaiser Permanente (KP)	1
B. About Kaiser Permanente Community Health	1
C. Purpose of the Community Health Needs Assessment (CHNA) Report	2
D. Kaiser Permanente's approach to Community Health Needs Assessment	2
II. Community served	3
A. Kaiser Permanente's definition of community served	3
B. Map and description of community served	
i. Map	3
ii. Geographic description of the community served	4
iii. Demographic profile of the community served	4
III. Who was involved in the assessment?	6
A. Identity of hospitals and other partner organizations that collaborated on the assessment	ent
B. Identity and qualifications of consultants used to conduct the assessment	
IV. Process and methods used to conduct the CHNA	
A. Secondary data	
i. Sources and dates of secondary data used in the assessment	7
ii. Methodology for collection, interpretation, and analysis of secondary data	
B. Community input	
i. Description of who was consulted	8
ii. Methodology for collection and interpretation	8
C. Written comments	9
D. Data limitations and information gaps	10
V. Identification and prioritization of the community's health needs	10
A. Identifying community health needs	10
i. Definition of "health need"	10
ii. Criteria and analytical methods used to identify the community health needs	10
B. Process and criteria used for prioritization of health needs	12
C. Prioritized description of all the community needs identified through the CHNA	13
D. Community resources potentially available to respond to the identified health needs	18

Existing Health Care Facilities	18
Existing Clinics & Health Centers	18
VI. KFH-Santa José 2016 Implementation Strategy evaluation of impact	19
A. Purpose of 2016 Implementation Strategy evaluation of impact	19
B. 2016 Implementation Strategy evaluation of impact overview	20
C. 2016 Implementation Strategy evaluation of impact by health need	21
VII. Appendix	24
Appendix A. Secondary data sources and dates	25
i. Secondary sources from the KP CHNA Data Platform	25
ii. Other secondary data sources	26
Appendix B. Community Input Tracking Form	28
Appendix C. Community resources	30
Appendix D. Health Need Profiles	55

Introduction/background

A. About Kaiser Permanente (KP)

Founded in 1942 to serve employees of Kaiser Industries and opened to the public in 1945, Kaiser Permanente is recognized as one of America's leading health care providers and nonprofit health plans. We were created to meet the challenge of providing American workers with medical care during the Great Depression and World War II, when most people could not afford to go to a doctor. Since our beginnings, we have been committed to helping shape the future of health care. Among the innovations Kaiser Permanente has brought to U.S. health care are:

- Prepaid health plans, which spread the cost to make it more affordable
- A focus on preventing illness and disease as much as on caring for the sick
- An organized, coordinated system that puts as many services as possible under one roof—all connected by an electronic medical record

Kaiser Permanente is an integrated health care delivery system comprised of Kaiser Foundation Hospitals (KFH), Kaiser Foundation Health Plan (KFHP), and physicians in the Permanente Medical Groups. Today we serve more than 12 million members in nine states and the District of Columbia. Our mission is to provide high-quality, affordable health care services and to improve the health of our members and the communities we serve.

Care for members and patients is focused on their Total Health and guided by their personal physicians, specialists, and team of caregivers. Our expert and caring medical teams are empowered and supported by industry-leading technology advances and tools for health promotion, disease prevention, state-of-the-art care delivery, and world-class chronic disease management. Kaiser Permanente is dedicated to care innovations, clinical research, health education, and the support of community health.

B. About Kaiser Permanente Community Health

For more than 70 years, Kaiser Permanente has been dedicated to providing high-quality, affordable health care services and to improving the health of our members and the communities we serve. We believe good health is a fundamental right shared by all and we recognize that good health extends beyond the doctor's office and the hospital. It begins with healthy environments: fresh fruits and vegetables in neighborhood stores, successful schools, clean air, accessible parks, and safe playgrounds. Good health for the entire community requires equity and social and economic well-being. These are the vital signs of healthy communities.

Better health outcomes begin where health starts, in our communities. Like our approach to medicine, our work in the community takes a prevention-focused, evidence-based approach. We go beyond traditional corporate philanthropy or grantmaking to pair financial resources with medical research, physician expertise, and clinical practices. Our community health strategy focuses on three areas:

- Ensuring health access by providing individuals served at KP or by our safety net partners with integrated clinical and social services;
- Improving conditions for health and equity by engaging members, communities, and Kaiser Permanente's workforce and assets; and
- Advancing the future of community health by innovating with technology and social solutions.

For many years, we've worked side-by-side with other organizations to address serious public health issues such as obesity, access to care, and violence. And we've conducted Community Health Needs Assessments to better understand each community's unique needs and resources. The CHNA process informs our community investments and helps us develop strategies aimed at making long-term, sustainable change—and it allows us to deepen the strong relationships we have with other organizations that are working to improve community health.

C. Purpose of the Community Health Needs Assessment (CHNA) Report The Patient Protection and Affordable Care Act (ACA), enacted on March 23, 2010, included new requirements for nonprofit hospitals in order to maintain their tax-exempt status. The provision was the subject of final regulations providing guidance on the requirements of section 501(r) of the Internal Revenue Code. Included in the new regulations is a requirement that all nonprofit hospitals must conduct a community health needs assessment (CHNA) and develop an implementation strategy (IS) every three years (http://www.gpo.gov/fdsys/pkg/FR-2014-12-31/pdf/2014-30525.pdf). The required written IS plan is set forth in a separate written document. Both the CHNA Report and the IS for each Kaiser Foundation Hospital facility are available publicly at https://www.kp.org/chna.

D. Kaiser Permanente's approach to Community Health Needs Assessment Kaiser Permanente has conducted CHNAs for many years, often as part of long-standing community collaboratives. The new federal CHNA requirements have provided an opportunity to revisit our needs assessment and strategic planning processes with an eye toward enhanced compliance and transparency and leveraging emerging technologies. Our intention is to develop and implement a transparent, rigorous, and whenever possible, collaborative approach to understanding the needs and assets in our communities. From data collection and analysis to the identification of prioritized needs and the development of an implementation strategy, the intent was to develop a rigorous process that would yield meaningful results.

Kaiser Permanente's innovative approach to CHNAs include the development of a free, webbased CHNA data platform that is available to the public. The data platform provides access to a core set of approximately 130 publicly available indicators to understand health through a framework that includes social and economic factors, health behaviors, physical environment, clinical care, and health outcomes.

In addition to reviewing the secondary data available through the CHNA data platform, and in some cases other local sources, each KFH facility, individually or with a collaborative, collected

primary data through key informant interviews, focus groups, and surveys. Primary data collection consisted of reaching out to local public health experts, community leaders, and residents to identify issues that most impacted the health of the community. The CHNA process also included an identification of existing community assets and resources to address the health needs.

Each hospital/collaborative developed a set of criteria to determine what constitutes a health need in their community. Once all the community health needs were identified, they were prioritized, based on identified criteria. This process resulted in a complete list of prioritized community health needs. The process and the outcome of the CHNA are described in this report.

In conjunction with this report, KFH-San José will develop an implementation strategy for the priority health needs the hospital will address. These strategies will build on Kaiser Permanente's assets and resources, as well as evidence-based strategies, wherever possible. The Implementation Strategy will be filed with the Internal Revenue Service using Form 990 Schedule H. Both the CHNA and the Implementation Strategy, once they are finalized, will be posted publicly on our website, https://www.kp.org/chna.

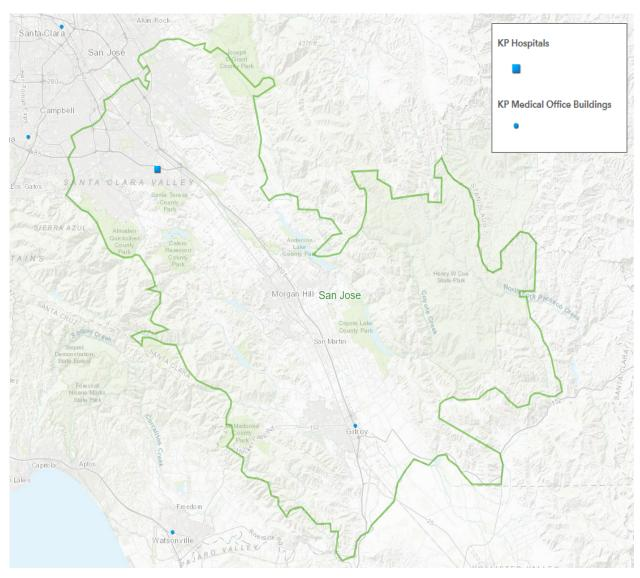
II. Community served

A. Kaiser Permanente's definition of community served

Kaiser Permanente defines the community served by a hospital as those individuals residing within its hospital service area. A hospital service area includes all residents in a defined geographic area surrounding the hospital and does not exclude low-income or underserved populations.

- B. Map and description of community served
- i. Map

KFH-San José Service Area



ii. Geographic description of the community served

The KFH-Santa José service area comprises roughly the southern half of Santa Clara County. It includes the major cities of Gilroy, Morgan Hill, and parts of San José, as well as unincorporated areas covered by the map above.

iii. Demographic profile of the community served

KFH-San José is very diverse, with nearly 30% of the population identifying as Asian, over 32% identifying as Hispanic or Latinx, and multiple other races represented (see table on next page).

Demographic profile: San José Service Area

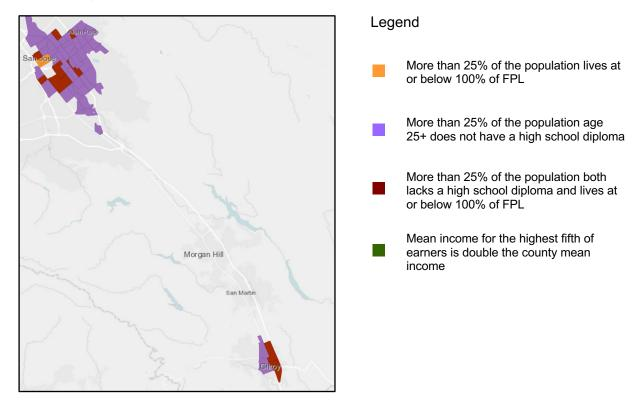
Race/ethnicity		Socioeconomic Data	
Total Population	509,488	Living in poverty (<100% federal poverty level)	8.7%
Asian	29.6%	Children in poverty	11.0%
Black	2.9%	Unemployment	2.6%
Native American/Alaska Native	0.5%	Uninsured population	7.9%
Pacific Islander/Native Hawaiian	0.3%	Adults with no high school diploma	15.0%
Some other race	9.3%		
Multiple races	5.5%		
White	52.0%		
Hispanic/Latinx	32.5%		

Genetics have long been known to play a role in a person's risk of disease, but in the past several years, it has become more broadly accepted that a person's surroundings—or neighborhood—also influence their health.¹ That neighborhood comprises the natural, social (e.g., cultural traditions and support networks), and built environments (e.g., roads, workplaces, grocery stores, and health care services). Additionally, income and educational attainment, key components of socioeconomic status, also play a role in determining one's health.

The map that follows identifies where high concentrations of the population living in poverty and populations living without a high school diploma overlap. The orange shading shows where the percentage of the population living at or below 100% of the Federal Poverty Level exceeds 25%. The purple shading shows where the percentage of the population with no high school diploma exceeds 25%. Educational attainment is determined for all non-institutionalized persons aged 25 and older. Dark red areas indicate where the census tract is above these thresholds (worse) for both educational attainment and poverty.

¹ The California Endowment. (2015). Zipcode or Genetic Code: Which is a Better Predictor of Health?

Vulnerability Footprint: KFH-San José Service Area



Source: U.S. Census Bureau. American Community Survey, 5-Year Estimates, 2012-16.

III. Who was involved in the assessment?

A. Identity of hospitals and other partner organizations that collaborated on the assessment

KFH-San José participated as a member of the Santa Clara County Community Benefit Coalition ("the Coalition") to conduct its 2019 CHNA. The Santa Clara County Community Benefit Coalition ("the Coalition") is a group of organizations that includes seven nonprofit hospitals, the Hospital Council of Northern & Central California, a nonprofit multispecialty medical group, and the Santa Clara County Public Health Department. The Coalition worked together to fulfill the primary and secondary data requirements of the CHNA. This allowed non-profit hospitals in the area to take advantage of economies of scale and to avoid overburdening the community with multiple requests for information.

Hospitals:

- El Camino Hospital
- Kaiser Foundation Hospital San José
- Kaiser Foundation Hospital Santa Clara
- Lucile Packard Children's Hospital Stanford
- O'Connor Hospital-Verity
- Stanford Health Care
- Saint Louise Regional Hospital-Verity

Other partners:

- Hospital Council of Northern & Central California
- Sutter Health/Palo Alto Medical Foundation
- Santa Clara County Public Health Department

B. Identity and qualifications of consultants used to conduct the assessment Actionable Insights, LLC (AI), an independent, local research firm, completed the CHNA. For this assessment, AI assisted with CHNA planning, conducted primary research, collected secondary data, synthesized primary and secondary data, facilitated the processes of identification of community health needs and assets, assisted with determining the prioritization of community health needs, and documented the processes and findings into a report.

Al helps organizations discover and act on data-driven insights. The firm specializes in research and evaluation in the areas of health, STEM (science, technology, engineering, and math) education, youth development, and community collaboration efforts. Al conducted community health needs assessments for over 25 hospitals during 2018-19 CHNA cycle. More information about Actionable Insights is available at http://actionablellc.com.

IV. Process and methods used to conduct the CHNA

KFH-San José and its partners worked collaboratively on the primary and secondary data requirements of the 2019 CHNA. The CHNA data collection process took place over seven months and culminated in a report written for the hospital in the first half of 2019.



A. Secondary data

- i. Sources and dates of secondary data used in the assessment KFH-San José used the Kaiser Permanente CHNA Data Platform (http://www.chna.org/kp) to review approximately 130 indicators from publicly available data sources. KFH-San José also used additional data sources beyond those included in the CHNA Data Platform. In total, Actionable Insights (AI) analyzed over 220 quantitative health indicators to assist KFH-San José and its partners in understanding the health needs and assessing their priority in the community. AI collected sub-county data where available. For details on specific sources and dates of the data used, please see Appendix A.
- ii. Methodology for collection, interpretation, and analysis of secondary data Kaiser Permanente's CHNA Data Platform is a web-based resource provided to our communities as a way to support community health needs assessments and community collaboration. This platform includes a focused set of community health indicators that allow

users to understand what is driving health outcomes in particular neighborhoods. The platform provides the capacity to view, map and analyze these indicators as well as understand racial/ethnic disparities and compare local indicators with state and national benchmarks.

As described in section IV.A.i above, KFH-San José also leveraged additional data sources beyond those included in the CHNA Data Platform. The decision to include these additional data was made, and these data were collected, in collaboration with KFH-San José's hospital partners. The hospitals as a group determined that these additional data would bring greater depth to the CHNA in their community. The secondary data that were gathered were compared to state benchmarks or Healthy People 2020 targets,² whichever were more stringent. When trend data, data by race/ethnicity, and/or data by age were available, they were reviewed to enhance understanding of the issue(s).

B. Community input

i. Description of who was consulted

Community input was provided by a broad range of community members using key informant interviews and focus groups. Individuals with the knowledge, information, and expertise relevant to the health needs of the community were consulted. These individuals included representatives from the county public health department as well as leaders, representatives, or members of medically underserved, low-income, and minority populations. Additionally, where applicable, other individuals with expertise of local health needs were consulted. For a complete list of individuals who provided input, see Appendix B.

ii. Methodology for collection and interpretation

Hospital community benefit managers planned qualitative data collection to better understand health needs and the drivers of health needs. The Coalition identified topics and populations which are less well understood than others (including emerging needs) and then identified experts on those topics/populations or groups of residents or stakeholders who could be convened to discuss them. All used best practices to determine whether resident group feedback could be gathered in a sensitive and culturally appropriate way. Also, the Coalition sought out the input of sectors that had not been included in previous CHNAs. For example, in KFH-San José, an interview was conducted with a representative of Second Harvest Food Bank in order to better understand food insecurity among residents of the service area and beyond. Food insecurity is an issue that has worsened recently in the service area and statistical data may be lagging.

Interviews with professionals were conducted in person or by telephone. For approximately one hour, Al interviewed professionals who are knowledgeable about health issues and/or drivers of health, including social determinants of health. Interviews often focused on understanding specific health conditions, or on target populations (low-income, minority, and undeserved). Al

² Healthy People (http://www.healthypeople.gov) is an endeavor of the U.S. Department of Health and Human Services, which has provided 10-year national objectives for improving the health of Americans based on scientific data for 30 years. Healthy People sets national objectives or targets for improvement. The most recent set of objectives are for the year 2020 (HP2020). Year 2030 objectives are currently under development.

asked informants to identify and discuss the top needs of their constituencies, including barriers to health; give their perceptions of access to health care and mental health needs; and share which solutions may improve health (including services and policies).

Focus groups were conducted in person and lasted 60-90 minutes. Nonprofit hosts, such as the Community Health Partnership, recruited participants for the groups. The discussions centered around five topics, which Al modified appropriately for each audience:

- What are the most important health needs that you see in your community? Which are the most pressing among the community? How are the needs changing?
- What drivers or barriers are impacting the top health needs?
- To what extent is health care access a need in the community? If certain groups are identified as having less access than others, what are the barriers for them?
- To what extent is mental health a need in the community? How do mental health challenges affect physical health?
- What policies or resources are needed to address the top health needs?

Each interview and focus group was recorded as a stand-alone piece of data. Recordings were transcribed, and then the team used qualitative research software tools to analyze the transcripts for common themes. Al also tabulated how many times health needs had been prioritized by each of the focus groups or described as a priority in a key informant interview. KFH-San José and its hospital partners used this tabulation to help assess community health priorities. Note that community resident input was treated the same way and given the same standing as the input from of community leaders, service providers, and public health experts.

In the KFH-San José service area, community input surfaced health issues that cannot be understood with extant data. Often feedback related to inequities in health outcomes and health care access based on social determinants of health and immigration status. For example, service providers consistently described instances where individuals who are not legal residents are no longer seeking health care services and other social supports such as food from food banks because of the fear of being identified by U.S. Immigration and Customs Enforcement and deported. Also, community input clearly connected the housing crisis and high cost of living with stress. The housing crisis also impacts health care access, according to health care service providers, because staff employed at health care facilities often cannot afford to live in close proximity to work and experience the stress of long commutes.

C. Written comments

KP provided the public an opportunity to submit written comments on the facility's previous CHNA Report through CHNA-communications@kp.org. This email will continue to allow for written community input on the facility's most recently conducted CHNA Report.

As of the time of this CHNA report development, KFH-San José had not received written comments about previous CHNA Reports. Kaiser Permanente will continue to track any submitted written comments and ensure that relevant submissions will be considered and addressed by the appropriate Facility staff.

D. Data limitations and information gaps

The KP CHNA data platform includes approximately 130 secondary indicators and AI collected an additional 50-plus secondary indicators, all of which provide timely, comprehensive data to identify the broad health needs faced by a community. However, there are some limitations with regard to these data, as is true with any secondary data. Some data were only available at a county level, making an assessment of health needs at a neighborhood level challenging. Furthermore, disaggregated data around age, ethnicity, race, and gender are not available for all data indicators, which limited the ability to examine disparities of health within the community. Lastly, data are not always collected on a yearly basis, meaning that some data are several years old.

The consultants and hospital partners together noted the following additional data limitations/information gaps:

- Adequacy of community infrastructure (sewerage, electrical grid, etc.)
- Adult use of illegal drugs and misuse/abuse of prescription medications (e.g., opioids)
- Alzheimer's disease and dementia diagnoses
- Breastfeeding practices at home
- Cannabis use
- Data broken out by Asian sub-groups
- Diabetes among children
- Experiences of discrimination among vulnerable populations
- Health of undocumented immigrants (who do not qualify for subsidized health insurance and may be underrepresented in data)
- Hepatitis C
- Mental health disorders
- Oral/dental health
- Suicide among LGBTQ youth
- Vaping

V. Identification and prioritization of the community's health needs

A. Identifying community health needs

i. Definition of "health need"

For the purposes of the CHNA, Kaiser Permanente defines a "health need" as a health outcome and/or the related conditions that contribute to a defined health need. Health needs are identified by the comprehensive identification, interpretation, and analysis of a robust set of primary and secondary data.

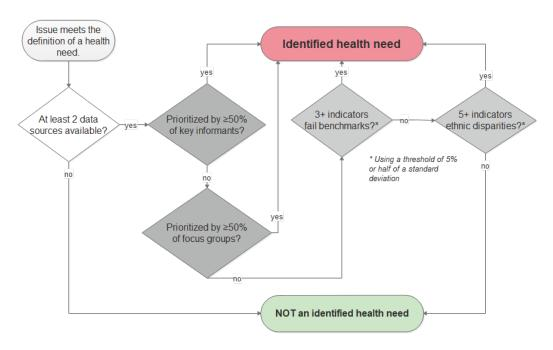
ii. Criteria and analytical methods used to identify the community health needs
Actionable Insights began with the set of health needs that were identified in the community in
2016. It also took into consideration the health need categories provided by Kaiser

Permanente's data platform,³ and the social determinants of health categories provided by Healthy People 2020.⁴

In the analysis of quantitative and qualitative data, many health issues surfaced. To be identified as one of the community's prioritized health needs, an issue had to meet certain criteria (depicted in the diagram on the following page).

- A "data source" is either a statistical dataset, such as those found throughout the California Cancer Registry, or a qualitative dataset, such as the material resulting from the interviews and focus groups that were conducted for the hospitals.
- A "benchmark" is either the California state average or the Healthy People 2020 aspirational goal (when available), whichever is more stringent.

What goes on the list? Health needs list decision tree



Criteria details:

- 1. Meets the definition of a "health need."
- 2. At least two data sources were consulted.
- 3. a. Prioritized by at least half of key informants or focus groups.
 - b. If not (a), three or more direct indicators fail the benchmark by ≥5% or ≥0.5 standard deviations.
 - c. If not (b), five or more indicators must show ethnic disparities of ≥5% or ≥ 0.5 standard deviations.

³ https://www.kp.org/chna

⁴ https://www.healthypeople.gov

In 2014, final IRS regulations clarified the definition of a health need, which includes social determinants of health. Social determinants of health affect entire families and communities; they explain, in part, why some individuals thrive and experience good health, while other individuals are not as healthy as they could be. In addition to health behaviors such as eating nutritious foods and avoiding health risks such as smoking, our health is determined in large part by: our economic opportunities; whether we receive a quality education; the availability of resources and support in our homes, neighborhoods, and communities; our workplaces; environmental factors such as access to clean water, healthy food, and air; community safety; and the nature of our social interactions and relationships. In 2019, given this broader definition, the KFH-San José identified ten health needs that fit all criteria.

B. Process and criteria used for prioritization of health needs

The IRS CHNA requirements state that hospital facilities must identify and prioritize significant health needs of the community. As described previously, Actionable Insights solicited qualitative input from focus group and interview participants about which needs they thought were the highest priority (most pressing). The hospital used this input as well as additional input described below to identify the significant health needs listed in this report.

Hospital prioritization process and results

KFH-San José and KFH-Santa Clara's joint Community Health Investment Team (C-HIT) met on February 28, 2019 at the Skyport Medical Center. The C-HIT was tasked with reviewing the CHNA results and prioritizing the health needs to meet IRS requirements. The positions of the members of the C-HIT who participated are listed below.

- Assistant Physician-in-Chief Physician HR, Health Promotion, and Service, Head and Neck Surgery, Kaiser Permanente Santa Clara Medical Center
- Assistant Physician-in-Chief, Health Promotion, GME, & Diversity, Kaiser Permanente San José Medical Center
- Community Health & Benefit Manager, Kaiser Permanente San José and Santa Clara
- Contributions Operations Specialist, Kaiser Permanente Northern California Region
- Public Affairs Director, South Bay and Santa Cruz County, Kaiser Permanente
- Regional Director, Complementary and Integrative Health (CIH); Acting Director, Physician Customer Engagement; Santa Clara, Chief of Health Promotion; Santa Clara. Chief of Patient Education: Neurologist at Santa Clara Kaiser Permanente
- Senior Public Affairs Representative, Kaiser Permanente Northern California Region
- Sr. Vice President and Area Manager, Kaiser Permanente San José
- Sr. Vice President and Area Manager, Kaiser Permanente Santa Clara

Members used a worksheet to vote on their highest priorities based on the criteria below, and then came to consensus on a priority grouping of the 10 health needs

Before beginning the prioritization process, KFH-Santa Clara chose a set of criteria to use in prioritizing the list of health needs. The criteria were:

• Community priority: This refers to the extent to which the community prioritizes the issue over other issues about which it has expressed concern during the CHNA primary data collection process. This criterion was ranked based on the frequency with which the

- community expressed concern about each health outcome during the CHNA primary data collection.
- Clear disparities or inequities: This refers to differences in health outcomes by subgroups. Subgroups may be based on geography, languages, ethnicity, culture, citizenship status, economic status, sexual orientation, age, gender, or others.
- **Magnitude/scale of the need:** The magnitude refers to the number of people affected by the health need.
- **Prevention Opportunity:** There is an opportunity to intervene at the prevention level.

C. Prioritized description of all the community needs identified through the CHNA **PRIORITY 1 (HIGHEST)**:

BEHAVIORAL HEALTH

Behavioral health, including mental health and substance use, is one of the needs about which the KFH-San José service area community expressed the strongest concern. A common theme related to behavioral health was the co-occurrence of mental health and substance use. Community members cited a lack of services for behavioral health, including preventative mental health and detox centers, as a major concern. The reported lack of behavioral health services is concerning as the data indicate that countywide, a higher proportion of high school youth (20%) has seriously considered suicide compared to their peers in other parts of California (19%). Differences among populations are evident, including rates of suicide (White and Pacific Islander populations in the service area have higher rates than the state average) and suicide attempts (White and Black populations countywide have significantly⁵ higher rates of hospitalization compared to the state benchmark). In the county overall, Black and Latinx populations report needing mental health care in significantly higher proportions than the average. LGBTQ residents in community discussions expressed a need for mental health care and suicide prevention assistance. The community identified economic insecurity (including housing instability) as a driver of poor mental health and substance use. Finally, professionals who serve those seeking help with mental health described the difficulty of getting proper treatment for those with traumatic brain injury, which is sometimes inappropriately treated as a mental health issue.

HEALTH CARE ACCESS AND DELIVERY

Health care access and delivery was a health need of great concern to the KFH-San José service area community. As reflected in statistical and qualitative data, barriers to receiving quality care include lack of availability, high cost, lack of insurance coverage, and lack of cultural competence on the part of providers. Health clinic professionals were also concerned with attracting and retaining staff (especially those who are bilingual) to work in the health care sector due to the high cost of living in the Bay Area.

While the service area has high rates of insurance and available providers overall, the community reported that health care is often unaffordable. Those who do not receive health

⁵ "Significantly" worse = at least 5% or 0.5 standard deviations worse.

insurance subsidies (such as undocumented immigrants) often lack insurance and the funds to pay for medical care without it. Health clinic professionals believed that undocumented immigrants have been accessing health care less often in recent years due to the political climate and fear of being identified and deported. A smaller percentage of service area residents (70%) had a recent primary care visit compared to residents of the state overall (72%).

Even for people with health care insurance, medication often remains unaffordable. Several community members were concerned about the ability of older adults to pay for health care (including long-term care) if they are not Medi-Cal eligible. There are significantly fewer Federally Qualified Health Centers to serve low-income residents in the service area (1.2 per 100,000 people) compared to the state (2.5 per 100,000). One in ten service area households has limited English proficiency, which can further restrict health care access. Disability can also affect health care access. Black and Native American populations are disproportionately overrepresented among individuals with disabilities in the service area, to a significantly higher degree than the state average.

HEALTHY EATING/ACTIVE LIVING

Health eating together with active living was identified as a top health need by the KFH-Santa Clara service area community. This need includes concerns about access to food and recreation, diabetes, nutrition, diet, fitness, and obesity. Community members voiced concern regarding high rates of diabetes and obesity. Statistical data indicate that diabetes prevalence is trending up (both locally and in the state). Diabetes management among Medicare beneficiaries in the service area is better than the benchmark in general, but significantly worse among the Black population (79% compared to 82% benchmark). The increased prevalence of diabetes is likely associated with adult obesity. Overall obesity rates are high in the KFH-Santa Clara service area, but do not fail benchmarks. However, Latinx service area residents have significantly higher proportions of adult obesity (35% compared to the state average of 27%). Moreover, males are almost twice as likely as females to be obese. When discussing factors contributing to diabetes and obesity, the community identified increased stress and poverty. Other factors could include decreased physical activity. Latinx youth in the service area (43%) miss the benchmark for physical activity (38%), and children in the service area as a whole are significantly less likely (30%) to walk or bike to school than children statewide (39%).

When describing barriers to healthy eating, the community discussed environmental factors, such as the built environment, the difficulty of accessing grocery stores that carry fresh food, and the preponderance of fast food restaurants. Data indicate that the county does have significantly higher proportions of fast food restaurants (86.7 per 100,000 people compared to 78.7 statewide) and low proportions of grocery stores (19.5 per 100,000 people versus 21.8 statewide) and WIC-authorized food stores (9.5 per 100,000 people vs. 15.8 statewide).

HOUSING & HOMELESSNESS

Housing and homeless were of chief concern to the KFH-San José community. The community prioritized stress about the high costs of housing and lack of affordable rent. Professionals who

serve families reported an increase in families seeking help from food banks and making difficult choices about how to spend remaining funds (healthy food, medicine, doctor visits, therapeutic services, and housing). The community reported that families have been moving within or exiting the area due to the increased cost of living. There are significant ethnic disparities in income, which is a key factor driving housing instability. Data for the service area show that the proportion of the Black population living in poverty (17%) is far greater than that of the White population living in poverty (9%). Additionally, the total number of individuals experiencing homelessness has recently increased, as has the proportion who are minors. The county public health officer noted that a lack of stable housing can prolong recovery time from diseases and surgical procedures.

The quality of available housing also impacts health. For example, poor housing quality is associated with asthma; asthma prevalence in the KFH-San José service area (17%) is significantly higher than the state average (15%). Another indicator of poor housing quality is drinking water quality. Drinking water violations in the KFH-San José service area's community water systems were flagged as an issue. This suggests that some residents may be faced with contaminated drinking water.

PRIORITY 2:

ASTHMA

Statistical data for the KFH-San José service area underscores that asthma is a health need requiring attention. Asthma prevalence in the KFH-San José service area (17%) is significantly worse than the benchmark (15%). Moreover, the percentages of hospitalizations related to asthma are all slightly higher in Santa Clara County than the state for: children under age 1 (0.14% in the service area compared to the state benchmark 0.13%); children and youth between age 1 and 19 (4.5% in the service area compared to the state benchmark 4.3%); and for adults over age 65 (0.9% compared to 0.8%). The data also reveal ethnic disparities regarding asthma. For example, the countywide percentage of hospitalizations related to asthma is much higher among Black residents (1.7%) than the state benchmark (0.9%) and White residents (0.7%). Further, among the county's Asian subpopulations, asthma diagnoses are most common for Filipinos (72%).

A major risk factor for developing asthma includes exposure to certain chemical irritants or other airborne pollutants. The respiratory hazard index is a measure of exposure to such hazards and risk for associated health impacts; scores greater than 1.0 mean respiratory pollutants are likely to exacerbate health impacts over the life course. The respiratory hazard index is significantly higher in the KFH-San José service area (2.5) compared to the state (2.2).

ENVIRONMENT

Living in a healthy environment is critical to quality of life and physical health. Nearly 25% of all deaths and diseases can be attributed to environmental issues, which can include air, water,

⁶ American Lung Association. (2018). Asthma Risk Factors. 2018.

food, and soil contamination, as well as natural and technological disasters. While air quality measures are better than the state, both the respiratory hazard index (2.5) and the proportion of individuals with asthma (17%) in the KFH-San José service area are significantly worse than benchmarks (2.2 and 15%, respectively). The service area also has a significantly higher density of roads compared to California overall, which has been associated with increased traffic. This is problematic as particulates from traffic can contribute to asthma. Community members expressed concern about air pollution related to this traffic. Beyond air quality issues, the percentage of housing units that are vulnerable to flooding is significantly higher in the service area (7%) than the state average (4%). Finally, drinking water violations in the KFH-Santa Clara service area's community water systems were flagged as an issue. Lack of access to clean drinking water affects physical health in a variety of ways, including the potential for acquiring communicable diseases and the increased likelihood of consuming sugar-sweetened beverages instead of water, which is associated with both obesity and tooth decay.

COMMUNITY & FAMILY SAFETY

Crime, violence, and intentional injury are related to poorer physical and mental health for the victims, perpetrators, and community at large. In relation to community and family safety, the KFH-San José community discussed gangs, domestic violence, child abuse, teen intimate partner violence, sexual violence, and human trafficking. The statistical data for the KFH-San José service area show substantiated child abuse in Santa Clara County is higher among children 0-5 than among children of other age groups. Furthermore, Black families have higher rates of substantiated child abuse than families of other ethnicities; this may be largely a result of poverty, as Black residents are disproportionately impacted by poverty, which is tied to both crime and abuse.

Community members identified behavioral health issues as drivers of violence and abuse; they also cited a lack of access to behavioral health prevention and intervention services as a root cause of violence and abuse – especially among those struggling financially. Also, the lack of housing was mentioned in several instances as both a driver and a result of domestic violence (forcing people to leave their homes).

ECONOMIC SECURITY

While rates of poverty and income inequality in the service area are better than those of California, research shows that the cost of living is very high in the county. KFH-San José community members expressed concern about the economic struggle low-income and middle-income residents face. The statistical data show that while rates of food insecurity are favorable, the proportion of individuals (including children) in the county who are food insecure but do not

⁷ Office of Disease Prevention and Health Promotion. (2018). *Environmental Health*.

⁸ Krug, E.G., Mercy, J.A., Dahlberg, L.L., & Zwi, A.B. (2002). The World Report on Violence and Health. *The Lancet*, 360(9339), 1083-1088.

⁹ Wood, D. (2003). Effect of Child and Family Poverty on Child Health in the United States. *Pediatrics*, 112 (Supplement 3), 707–711.

qualify for federal food assistance (39%) is higher than the state (22%). Black service area residents (17%) and those of "Other" races (18%) have rates of poverty that fail benchmarks (16%). Countywide, more than one in ten Black and one in four Latinx households have received food from a food bank in recent years. Another group about which the community expressed concern was older adults; they worried about the costs of long-term care for older adults who have fixed incomes and are not Medi-Cal eligible.

PRIORITY 3:

CANCER

Cancers are the leading cause of death in Santa Clara County, accounting for almost a quarter of deaths among men and women. The incidence rate of prostate cancer in the KFH-San José service area (116.9 per 100,000) is significantly worse than in the state (109.2). Based on Santa Clara County data, ethnic disparities in cancer incidence rates (for all cancer types) are evident among White (484.1 per 100,000), Black (522.3), and Latinx populations (395.9) compared to the benchmark (409.2). Furthermore, Black residents of the service area have a significantly higher mortality rate from all cancer types (201.4 per 100,000) than the benchmark (149.0).

Research has found that health disparities related to cancer contribute to higher, avoidable death rates among low-income and ethnic minority populations nationwide. These disproportionalities are exacerbated by delivery issues in cancer screening and follow-up. For example, the percentage of female Medicare enrollees who have received one or more mammograms in the past two years is lower among Black women (58%) than among White women (62%) in the KFH-San José service area. Poverty, lack of health insurance, and lack of cancer screening are strongly correlated.¹⁰

TRANSPORTATION & TRAFFIC

KFH-San José community members expressed concern regarding transportation and traffic; community members noted the ways in which traffic generates challenges to health care access and traffic-related air pollution. The service area has a higher density of roads and a greater proportion of people who commute to work alone in their cars (77%) compared to the state benchmark (73%).

Increased traffic may also be correlated with increased accident rates in the KFH-San José service area. The death rate due to impaired driving in the service area (30%) is higher than the state average (29%). Moreover, the fatal pedestrian accident rate in Santa Clara County is less than two per 100,000 people, but this rate is significantly higher than the Healthy People 2020 benchmark. In addition, among all ethnic populations in the county, individuals from the Latinx population are the most likely to die in a pedestrian accident. Black residents (62%) are more likely than county residents overall (50%) to be hospitalized due to a motor vehicle accident.

¹⁰ Fiscella, K., et al. (2011). Eliminating Disparities in Cancer Screening and Follow-up of Abnormal Results: What Will It Take? *Journal of Health Care for the Poor and Underserved*, 22(1): 83-100.

D. Community resources potentially available to respond to the identified health needs The service area for KFH-San José contains community-based organizations, government departments and agencies, hospital and clinic partners, and other community members and organizations that are engaged in addressing many of the health needs identified by this assessment. Hospitals and clinics are listed below. Additional key resources available to respond to the identified health needs of the local community are listed in Appendix C.

Existing Health Care Facilities

- El Camino Hospital Los Gatos
- El Camino Hospital Mountain View
- Good Samaritan Hospital
- Kaiser Foundation Hospital San Jose
- Kaiser Foundation Hospital Santa Clara
- Lucile Packard Children's Hospital Stanford
- O'Connor Hospital
- Regional Medical Center of San Jose
- Santa Clara Valley Health & Hospital System
- Saint Louise Regional Hospital
- Stanford Health Care
- VA Palo Alto Health (U.S. Department of Veterans Affairs)
- VA Hospital Menlo Park (U.S. Department of Veterans Affairs)

Existing Clinics & Health Centers

- Asian Americans for Community Involvement
- Cardinal Free Clinics
- Foothill Community Health Centers
- Gardner Health Services
- Indian Health Center
- Mar Monte Community Clinic
- MayView Community Health Centers
- Medical Respite Program
- Planned Parenthood Mar Monte
- Peninsula Healthcare Connection
- Ravenswood Family Health Center
- RotaCare Bay Area RotaCare San Jose
- School Health Clinics of Santa Clara County

Mobile Health Services:

· Gardner Mobile Health Center

- Lucile Packard Children's Hospital Teen Van
- Santa Clara Valley Homeless Health Care Program Van
- Health Mobile (Dental)

VI. KFH-Santa José 2016 Implementation Strategy evaluation of impact

A. Purpose of 2016 Implementation Strategy evaluation of impact KFH-San José's 2016 Implementation Strategy Report was developed to identify activities to address health needs identified in the 2016 CHNA. This section of the CHNA Report describes and assesses the impact of these activities. For more information on KFH-San José's Implementation Strategy Report, including the health needs identified in the facility's 2016 service area, the health needs the facility chose to address, and the process and criteria used for developing Implementation Strategies, please visit: www.kp.org/chna.. For reference, the list below includes the 2016 CHNA health needs that were prioritized to be addressed by KFH-San José in the 2016 Implementation Strategy Report.

- 1. Behavioral Health
- 2. Community and Family Safety
- 3. Health Care Access and Delivery
- 4. Healthy Eating, Active Living

KFH-San José is monitoring and evaluating progress to date on its 2016 Implementation Strategies for the purpose of tracking the implementation and documenting the impact of those strategies in addressing selected CHNA health needs. Tracking metrics for each prioritized health need include the number of grants made, the number of dollars spent, the number of people reached/served, collaborations and partnerships, and KFH in-kind resources. In addition, KFH-San José tracks outcomes, including behavior and health outcomes, as appropriate and where available.

The impacts detailed below are part of a comprehensive measurement strategy for Community Health. KP's measurement framework provides a way to 1) represent our collective work, 2) monitor the health status of our communities and track the impact of our work, and 3) facilitate shared accountability. We seek to empirically understand two questions 1) how healthy are Kaiser Permanente communities, and 2) how does Kaiser Permanente contribute to community health? The Community Health Needs Assessment can help inform our comprehensive community health strategy and can help highlight areas where a particular focus is needed and support discussions about strategies aimed at addressing those health needs.

As of the documentation of this CHNA Report in March 2019, KFH-San José had evaluation of impact information on activities from 2017 and 2018. These data help us monitor progress toward improving the health of the communities we serve. While not reflected in this report, KFH-San José will continue to monitor impact for strategies implemented in 2019.

B. 2016 Implementation Strategy evaluation of impact overview In the 2016 IS process, all KFH hospital facilities planned for and drew on a broad array of resources and strategies to improve the health of our communities and vulnerable populations, such as grantmaking, in-kind resources, collaborations and partnerships, as well as several internal KFH programs including, charitable health coverage programs, future health professional training programs, and research. Based on years 2017 and 2018, an overall summary of these strategies is below, followed by tables highlighting a subset of activities used to address each prioritized health need.

KFH programs: From 2017-2018, KFH supported several health care and coverage, workforce training, and research programs to increase access to appropriate and effective health care services and address a wide range of specific community health needs, particularly impacting vulnerable populations. These programs included:

- Medicaid: Medicaid is a federal and state health coverage program for families and individuals with low incomes and limited financial resources. KFH provided services for Medicaid beneficiaries, both members and non-members.
- Medical Financial Assistance: The Medical Financial Assistance (MFA) program
 provides financial assistance for emergency and medically necessary services,
 medications, and supplies to patients with a demonstrated financial need. Eligibility is
 based on prescribed levels of income and expenses.
- Charitable Health Coverage: Charitable Health Coverage (CHC) programs provide health care coverage to low-income individuals and families who have no access to public or private health coverage programs.
- Workforce Training: Supporting a well-trained, culturally competent, and diverse health care workforce helps ensure access to high-quality care. This activity is also essential to making progress in the reduction of health care disparities that persist in most of our communities.
- Research: Deploying a wide range of research methods contributes to building general knowledge for improving health and health care services, including clinical research, health care services research, and epidemiological and translational studies on health care that are generalizable and broadly shared. Conducting high-quality health research and disseminating its findings increases awareness of the changing health needs of diverse communities, addresses health disparities, and improves effective health care delivery and health outcomes

Grantmaking: For over 70 years, Kaiser Permanente has shown its commitment to improving community health through a variety of grants for charitable and community-based organizations. Successful grant applicants fit within funding priorities with work that examines social determinants of health and/or addresses the elimination of health disparities and inequities. From 2017-2018, KFH-San José awarded 458 number of grants amounting to a total of \$8,962,348.77 in service of 2016 health needs. Additionally, KFH Northern California Region has funded significant contributions to the East Bay Community Foundation in the interest of funding effective long-term, strategic community benefit initiatives within the KFH-Santa Clara

service area. During 2017-2018, a portion of money managed by this foundation was used to award 2 grants totaling \$9,449.40 in service of 2016 health needs.

In-kind resources: In addition to our significant community health investments, Kaiser Permanente is aware of the significant impact that our organization has on the economic vitality of our communities as a consequence of our business practices including hiring, purchasing, building or improving facilities and environmental stewardship. We will continue to explore opportunities to align our hiring practices, our purchasing, our building design and services and our environmental stewardship efforts with the goal of improving the conditions that contribute to health in our communities. From 2017-2018, KFH-San José leveraged significant organizational assets in service of 2016 Implementation Strategies and health needs. Examples of in-kind resources are included in the section of the report below.

Collaborations and partnerships: Kaiser Permanente has a long legacy of sharing its most valuable resources: its knowledge and talented professionals. By working together with partners (including nonprofit organizations, government entities, and academic institutions), these collaborations and partnerships can make a difference in promoting thriving communities that produce healthier, happier, more productive people. From 2017-2018, KFH-San José engaged in several partnerships and collaborations in service of 2016 Implementation Strategies and health needs. Examples of collaborations and partnerships are included in the section of the report below.

C. 2016 Implementation Strategy evaluation of impact by health need

KFH-San José Priority Health Needs

Need	Summary of impact	Top 3-5 Examples of most impactful efforts
Access to Care	During 2017 and 2018, KFH- San José awarded 82 grants totaling \$4,708,510.12 that address Access to Care in the KFH-San José service area	KP Medicaid and Charity Care: In 2017 and 2018 KP served 17,192 and 16,809 Medi-Cal members respectively totaling \$32,557,048.91 worth of care. KP also provided a total of \$10,985,883.09 of Medical Financial Assistance (MFA) to 6,266 individuals in 2017 and 4,092 individuals in 2018.
		Operation Access: Operation Access received a \$350,000 grant (evenly split between 15 KFH hospital service areas) to coordinate donated medical care and expand access to care for low-income uninsured adults in the Bay Area through its volunteer and hospital network. 669 staff/physician volunteers provided 650 surgical and diagnostic services at 11 facilities, reaching 521 adults.
		211: United Way of Santa Cruz County received a \$50,000 grant to increase referrals between 211 and community health clinics and public hospitals, and to ensure efficient and effective 211 services. To date, the 211 Helpline has answered 1,637 calls and offered 1,468 referrals to services ranging from housing to mental health services.

Need	Summary of impact	Top 3-5 Examples of most impactful efforts
		PHASE: Over the course of three years (2017-2019), Santa Clara Valley Medical Center (SCVMC) is the recipient of a \$500K grant (evenly split between 3 KFH hospital service areas) to support the successful use of PHASE among clinics, such as by validating data, using group visits for patients with chronic disease, and developing a robust diabetes care management program. SCVMC is reaching almost 14,500 patients through PHASE. 66% of their patients with diabetes and 66% of those with hypertension have their blood pressure controlled.
		Patient navigation: School Health Clinics of Santa Clara County was awarded \$50,000 (evenly split with KFH-Santa Clara) to implement a patient navigator project, which was designed to break down barriers, including language, transportation, and lack of health care coverage, that inhibit people from gaining access to care. The patient navigators worked with 1,750 of their low-income patients and supported ongoing access to medical and behavioral health care in high-risk areas of Santa Clara County
Healthy Eating Active Living	During 2017 and 2018, KFH- San José awarded 67 grants totaling \$1,298,497.62 that address Healthy Eating Active Living in the KFH-San José service area	<u>CalFresh</u> : Second Harvest Food Bank Santa Cruz County received a \$95,000 grant increase its capacity to deploy outreach staff to increase enrollment among eligible populations, particularly among college students. The Food Bank has provided CalFresh training for 21 CalFresh buddies. To date, the Food Bank has submitted 253 CalFresh applications. 189 were approved.
		Parks: Friends of Santa Cruz State Parks received a \$75,000 grant to restore the Castro Adobe into a museum and provide programming to encourage participation and foster positive social relationships among the Latinx community. The restoration is expected to be completed in the Fall 2019. Since awarded the grant, 11 high school students have begun training as volunteer docents and 225 children and adults participated in field trips and open houses.
		Childhood obesity: Healthier Kids Foundation of Santa Clara County was awarded a \$20,000 grant (evenly split with KFH-Santa Clara) that supported delivery of the 10 Steps to a Healthier You program to 235 parents and caregivers in Santa Clara County. The workshops focused on implementing healthy, active lifestyles in the home to prevent childhood and adolescent obesity.
		Food security: San Francisco Planning & Urban Research Association (SPUR) was awarded a \$40,000 grant (evenly split with KFH-Santa Clara) to support its Double Up Food Bucks California program, which reduces food insecurity and improves nutrition by making fruits and vegetables more affordable for low-income families participating in CalFresh. The program provided monetary supplements to 17,000 CalFresh participants who buy fruits and vegetables at participating local grocery stores.

Need	Summary of impact	Top 3-5 Examples of most impactful efforts
		Afterschool program: THINK Together was awarded a \$35,000 grant (evenly split with KFH-Santa Clara) to support its Healthy Living Program at Alum Rock and San José elementary schools. The program's goal is to reduce obesity by increasing students' healthy eating habits and improving their attitudes and behavior around regular exercise. This afterschool program engaged 1,500 student participants.
Mental Health & Wellness	During 2017 and 2018, KFH- San José awarded 67 grants totaling \$1,806,553.00 that address Mental Health and Wellness in the KFH-San José service area	Stigma: Encompass received a \$89,985 grant to implement a youth peer outreach intervention and a public education campaign to reduce the stigma associated with mental health and substance use disorders among homeless youth and young adults in Santa Cruz County. As a result of the outreach and education, it is expected that homeless youth will be more likely to access mental health services.
		Resilience: Alum Rock Counseling Center received a \$98,000 grant to partner with Lee Mathson Middle School to improve the schools' trauma informed environment through conducting mental health and trauma assessments with high risk students and providing education on trauma and stress to students, parents and staff. To date, over 300 students and 20 staff have received 35 hours of training. 90% of students report having at least one adult on campus who they trust and 100% of teachers report that they feel supported in their role.
		Opioid abuse prevention: Community Health Partnerships was awarded a \$50,000 grant (evenly split with KFH-Santa Clara) to support population health strategies for the prevention of opioid abuse. The project targeted high-risk patients for opioid management, based on best practices, with the goal of preventing adverse clinical outcomes and mitigating health care costs. The program reached 150 patients.
		Peer mentorship: National Alliance on Mental Illness Santa Clara County (NAMI) received a \$30,000 grant (evenly split with KFH-Santa Clara) to support Community Peer Mentoring Programs that provide peer support to Santa Clara County residents who suffer from severe and persistent mental illness. The program reached 500 participants and reduced loneliness and isolation, improved self-care, and increased engagement in treatment and recovery.
		Substance abuse: Uplift Family Services received a \$45,000 grant (evenly split with KFH-Santa Clara) for its Addiction Prevention Services (APS). APS programming achieves excellent outcomes in preventing dangerous behavior in at-risk youth and educating students on substance abuse. APS supported parents and teachers challenged with youth behavior issues. The program served 1,190 students, staff, and families in 20 schools in Santa Clara County.

Need	Summary of impact	Top 3-5 Examples of most impactful efforts
Community and Family Safety	During 2017 and 2018, KFH- San José awarded 39 grants totaling \$579,350.05 that address Community and Family Safety in the KFH-San José service area	Domestic violence: Destination Home Silicon Valley received a \$50,000 grant (evenly split with KFH-Santa Clara) to connect the Domestic Violence Advocacy Consortium of Santa Clara County to Destination Home's Homelessness Prevention System through a common intake process that prioritizes the most vulnerable victims of domestic violence for limited shelter beds. The project integrates existing domestic violence service providers into a coordinated entry system, which allows their clients to gain access to more and supportive services. More than 20,000 residents were reached through this effort.
		<u>Domestic violence</u> : Next Door Solutions to Domestic Violence received a \$40,000 grant (evenly split with KFH-Santa Clara) that provided crisis and support services for 1,800 victims of sexual dating violence and intimate partner violence. To ensure greater safety for survivors and their children, the program provides counseling, risk management, evaluation, safety planning, and linkages to appropriate additional services.
		Student wellness: Kidpower Teenpower of the South Bay received a \$30,000 grant (evenly split with KFH-Santa Clara) to build the capacities and behavioral skill sets of 720 students at Jason M. Dahl Elementary School. The program provided tools to help students protect themselves from community and family violence and abuse and improve their overall social-emotional wellness by decreasing behavioral risk factors and increasing non-violent conflict solution-orientated protective factors.
		School climate: YMCA of Silicon Valley/Project Cornerstone received a \$50,000 grant to create safe school communities. For children attending Santa Clara County's Title 1 pre-, elementary, and middle schools, the project provides student workshops, parent education and engagement programs, and staff training, helping to reduce school violence and to build safe and caring school environments. More than 5,000 students, parents, and staff were impacted by this programming.

VII. Appendix

- A. Secondary data sources and dates
 - i. KP CHNA Data Platform secondary data sources
 - ii. Other secondary data sources
- B. Community Input Tracking FormC. Community resources
- D. Health Need Profiles

Appendix A. Secondary data sources and dates

i. Secondary sources from the KP CHNA Data Platform

	Source	Dates
1.	American Community Survey	2012-2016
2.	American Housing Survey	2011-2013
3.	Area Health Resource File	2006-2016
4.	Behavioral Risk Factor Surveillance System	2006-2015
5.	Bureau of Labor Statistics	2016
6.	California Department of Education	2014-2017
7.	California EpiCenter	2013-2014
8.	California Health Interview Survey	2014-2016
9.	Center for Applied Research and Environmental Systems	2012-2015
10.	Centers for Medicare and Medicaid Services	2015
11.	Climate Impact Lab	2016
12.	County Business Patterns	2015
13.	County Health Rankings	2012-2014
14.	Dartmouth Atlas of Health Care	2012-2014
15.	Decennial Census	2010
16.	EPA National Air Toxics Assessment	2011
17.	EPA Smart Location Database	2011-2013
18.	Fatality Analysis Reporting System	2011-2015
19.	FBI Uniform Crime Reports	2012-14
20.	FCC Fixed Broadband Deployment Data	2016
21.	Feeding America	2014
22.	FITNESSGRAM® Physical Fitness Testing	2016-2017
23.	Food Environment Atlas (USDA) & Map the Meal Gap (Feeding	2014
0.4	America)	
24.	Health Resources and Services Administration	2016
25.	Institute for Health Metrics and Evaluation	2014
26.	Interactive Atlas of Heart Disease and Stroke	2012-2014
27.	Mapping Medicare Disparities Tool	2015
28.	National Center for Chronic Disease Prevention and Health Promotion	2013
29.	National Center for Education Statistics-Common Core of Data	2015-2016
30.	National Center for Education Statistics-EDFacts	2014-2015
31.	National Center for HIV/AIDS, Viral Hepatitis, STD, and TB Prevention	2013-2014
32.	National Environmental Public Health Tracking Network	2014
33.	National Flood Hazard Layer	2011
34.	National Land Cover Database 2011	2011
35.	National Survey of Children's Health	2016
36.	National Vital Statistics System	2004-2015
37. 38.	Nielsen Demographic Data (PopFacts)	2014
39.	North America Land Data Assimilation System	2006-2013 2017
39. 40.	Opportunity Nation	
40. 41.	Safe Drinking Water Information System State Cancer Profiles	2015
41. 42.		2010-2014 2012-2014
44.	US Drought Monitor	2012-2014

Source **Dates** 2014

43. USDA - Food Access Research Atlas

ii. Other secondary data sources

In addition to the sources in the KP CHNA Data Platform, the sources of data in the list below were consulted to compile the data tables that underlie this 2019 Community Health Needs Assessment.

	Source	Dates
1.	California Department of Education, California Healthy Kids Survey	2006-2015, 2006-2016, 2013-2014, 2013-2016
2.	California Department of Public Health, Breastfeeding Statistics	2012
3.	California Department of Public Health, Death Public Use Data	2010-2012
4.	California Department of Public Health, EpiCenter	2013-2014
5.	California Department of Public Health, STD Control Branch	2007-2011, 2011-2016
6.	California Department of Public Health, Tracking	2005-2012
7.	California Office of Statewide Health Planning and Development, Patient Discharge Data	2011
8.	Centers for Disease Control and Prevention, Behavioral Risk Factor Surveillance System	2006-2010, 2011-2012
9.	Centers for Disease Control and Prevention, Behavioral Risk Factor Surveillance System, via US Department of Health & Human Services, Health Indicators Warehouse.	2005-2009, 2006-2012
10.	Federal Bureau of Investigation, FBI Uniform Crime Reports.	2012-2014
11.	Feeding America	2014
12.	Greater Bay Area Cancer Registry, California Cancer Registry	2010-2014
13.	Office of Statewide Health Planning and Development, Patient Discharge Data	2007-2014, 2014
14.	Santa Clara County Public Health Department, Automated Vital Statistics System & California Reportable Disease Information Exchange	2007-2011, 2011-2016
15.	Santa Clara County Public Health Department, Behavioral Risk Factor Survey	2013-2014
16.	Santa Clara County Public Health Department, Birth Statistical Master File	2006-2015
17.	Santa Clara County Public Health Department, California Reportable Disease Information Exchange	2017
18.	Santa Clara County Public Health Department, enhanced HIV/AIDS reporting system (eHARS)	2007-2016
19.	Santa Clara County Public Health Department, VRBIS	2007-2016
20.	Santa Clara County Public Health Department. Status of African/African Ancestry Health: Santa Clara County 2014 Report.	2015
21.	Santa Clara County Public Health Department. Asian and Pacific Islander Health Assessment 2017, Santa Clara County.	2018
22.	Santa Clara County Public Health Department. Partners for Health Santa Clara County: Community Health Assessment-Community Health Improvement Plan 2015-2020.	2015

	Source	Dates
23.	Santa Clara County Public Health Department. Status of Children's Health: Santa Clara County 2016.	2017
24.	Santa Clara County Public Health Department. Status of LGBTQ Health: Santa Clara County 2013.	2013
25.	State of California, Department of Finance, State and County Population Projections	2010-2060
26.	UCLA Center for Health Policy Research, California Health Interview Survey	2007-2016, 2009, 2011- 2012, 2013-2014
27.	US Census Bureau, American Community Survey	2012-2016
28.	US Census Bureau, County Business Patterns	2016
29.	US Census Bureau, Decennial Census	2010
30.	US Census Bureau, Decennial Census, ESRI Map Gallery	2010
31.	US Department of Agriculture, Economic Research Service, Food Access Research Atlas	2015
32.	US Department of Agriculture, Economic Research Service, Food Environment Atlas	2011
33.	US Department of Health & Human Services, Administration for Children and Families	2018
34.	US Department of Health & Human Services, Health Resources and Services Administration	2016
35.	US Department of Housing and Urban Development	2016, 2017

Appendix B. Community Input Tracking Form

The list below contains the names of leaders, representatives, and members who were consulted for their expertise in the community. Leaders were identified based on their professional expertise and knowledge of target groups including low-income populations, minorities, and the medically underserved. The group included leaders from the Santa Clara County Health & Hospital System, nonprofit hospital representatives, local government employees, and nonprofit organizations. For a description of members of the community who participated in focus groups, please see Section IVB, "Community Input."

	Data collection method	Title/name	Number	Target group(s) represented	Role in target group	Date input wa gathered
Org	janizations				·	
1	Interview	Public Health Officer, Santa Clara County Public Health Department	1	Health department representative	Leader	1/30/18
2	Interview	Maternal Health Director, Santa Clara County Public Health Department	1	Health department representative	Leader	1/30/18
3	Interview	Executive Director, Santa Clara County Dental Society	1	Medically underserved	Leader	2/1/18
4	Interview	Executive Director, Project Cornerstone	1	Medically underserved	Leader	2/6/18
5	Interview	Executive Director, Somos Mayfair	1	Minority, low income	Leader	2/27/18
6	Interview	Private practice physician	1	Low income	Leader	3/26/18
7	Interview	President/CEO, Community Solutions	1	Medically underserved	Leader	4/16/18
8	Interview	VP of Programs & Services, Second Harvest Food Bank of Santa Clara and San Mateo Counties	1	Low income	Leader	5/7/18
9	Focus group	Host: Community Health Partnership; attendees were medical directors of safety net health facilities in Santa Clara County	8	Low income	Leaders	3/28/18
10	Focus group	Host: Medical Respite Programs attendees were professionals who serve individuals experiencing homelessness locally	10	Low income	Leaders	3/7/18

	Data collection method	Title/name	Number	Target group(s) represented	Role in target group	Date input was gathered
11	Focus group	Host: Santa Clara County PEACE Partnership; attendees were members of the PEACE Partnership, an East San Jose group addressing racial and health inequities through violence- and trauma-prevention	10	Minority	Leaders	4/26
12	Focus group	Host: Caminar; attendees were ocal professionals who provide substance abuse counseling and related services	7	Medically underserved	Leaders	4/10/18
13	Focus group	Host: Stanford Health Care; attendees were professionals who address basic needs and other social determinants of health in the local community	6	Low income	Leaders	4/20/18
14	Focus group	Host: Kaiser Permanente; attendees were representatives of nonprofit agencies who work with low-income residents of the service area	10	Low Income	Leaders	7/16/18
Cor	mmunity residents		I			
15	Focus group	Host: POSSO; attendees were immigrant older adults who live in the service area	11	Minority, medically underserved	Members	3/22/18

Appendix C. Community resources

On the following pages are lists of programs and resources available to meet each identified health need, which are organized in the following categories:

Assets. Includes alliances, initiatives, campaigns and general resources

Resources. Includes public/government services, school-based services, community-based organization services, and clinical hospitals and clinic services

HEALTH CARE FACILITIES & SYSTEMS

- El Camino Hospital Los Gatos
- El Camino Hospital Mountain View
- Good Samaritan Hospital
- Kaiser Foundation Hospital San Jose
- Kaiser Foundation Hospital Santa Clara
- · Lucile Packard Children's Hospital Stanford
- O'Connor Hospital
- Regional Medical Center of San Jose
- Santa Clara Valley Health & Hospital System
- Saint Louise Regional Hospital
- Stanford Health Care
- VA Palo Alto Health (U.S. Department of Veterans Affairs)
- VA Hospital Menlo Park (U.S. Department of Veterans Affairs)

COMMUNITY CLINICS

- Asian Americans for Community Involvement
- Cardinal Free Clinics
- · Foothill Community Health Centers
- Gardner Health Services
- Indian Health Center
- Mar Monte Community Clinic
- MayView Community Health Centers
- · Medical Respite Program
- · Planned Parenthood Mar Monte
- Peninsula Healthcare Connection
- Ravenswood Family Health Center
- RotaCare Bay Area RotaCare San Jose
- School Health Clinics of Santa Clara County

Mobile Health Services

- Gardner Mobile Health Center
- Lucile Packard Children's Hospital Teen Van
- Santa Clara Valley Homeless Health Care Program Van
- Health Mobile (Dental)

GENERAL RESOURCES

Name	Summary description	Website
211 (United Way)	A free, confidential referral and information service that helps people find local health and human services by web, phone, and text	www.211.org/
Community Health Partnership	A consortium organization composed of nonprofit community health centers, providing multi-lingual health services, referrals, and policy advocacy	www.chpscc.org/
FIRST 5 Santa Clara County (children 0-5)	Supports the healthy development of children, from prenatal through age 5, through early learning, health and development, and family strengthening programs	www.first5kids.org/
Listing of Santa Clara County programs and services	Directory for behavioral health and substance use services	www.sccgov.org/sites/bhd/Serv ices/Pages/default.aspx
Santa Clara County Public Health Department	Provides countywide health and safety alerts, health education, and a large variety of health services including immunizations and HIV and other STD testing and support	www.sccgov.org/sites/phd/Pag es/phd.aspx
The Health Trust	Offers a variety of health and food services aimed at older adults, recently housed individuals, and people with chronic diseases in Santa Clara and Northern San Benito counties	healthtrust.org

ASTHMA

Name	Summary description	Website
Allergy & Asthma Associates of Santa Clara Research Center	Research and medical care for asthma and allergies	www.allergycare.com/allergy_a sthma_research_center_san_i ose.htm
Breathe California	Reduces the impact of lung disease through prevention, education, advocacy and patient services	www.breathecalifornia.org
alifornia Smokers Helpline Free telephone counseling and self-hel materials		www.nobutts.org

BEHAVIORAL HEALTH

Assets

Name	Summary description	Website
ASPIRE youth mental health program	Helps children, teens and young adults with anxiety, depression or other symptoms related to a mental health condition	https://www.elcaminohospital.o rg/services/mental- health/specialty- programs/aspire
HEARD (Health Care Alliance for Response to Adolescent Depression)	Community alliance of healthcare professionals, including primary care and mental health providers working in clinics, hospitals, private practices, schools, government, and private organizations.	http://www.heardalliance.org/
Project Safety Net (Palo Alto)	Youth suicide prevention coalition	http://www.psnpaloalto.com/
Tobacco Free Coalition Santa Clara	Assists in efforts to reduce and/or prevent tobacco use through prevention and education activities and community involvement	https://www.sccgov.org/sites/phd/collab/tfc/Pages/tfc-coal.aspx

Resources

Name	Summary description	Website
Alum Rock Counseling Center —Ocala MS Mentoring & Support Services Program	Drug, violence, and risk prevention curriculum and emotional health services for at-risk students	https://www.alumrockcc.org/pr ograms/
Asian Americans for Community Involvement (AACI) Project PLUS	14-week life skills development program, providing prevention services for high-risk students at two high schools	aaci.org
Bay Area Children's Association (BACA)	Provides mental health care to children, adolescents, young adults and their families	https://www.baca.org/
Bill Wilson Center	Emergency shelter for youth	https://www.billwilsoncenter.or
Billy DeFrank LGBT Community Center	Provides community, leadership, advocacy, services and support to LGBTQ people and allies	https://www.defrankcenter.org/
CA Dept of Rehabilitation, San Jose District	Employment and independent living resource for people with disabilities	http://santaclara.networkofcare .org/mh/services/agency.aspx? pid=CaliforniaDepartmentofRe habilitationSanJoseDistrictOffic e_356_2_0
Caminar	Provides behavioral health and supportive services	https://www.caminar.org/
Casa de Clara	Catholic volunteer group, offers services to women and children in downtown San José including shelter, food, clothing, emotional support, and referrals for housing, employment, and counseling	http://www.test.sjcw.org/
Catholic Charities OASIS program	Provides case management, medication support, and counseling	www.catholiccharitiesscc.org
Chamberlain's Mental Health (Gilroy)	Culturally sensitive services including day treatment, outpatient/medication services, school-based support mental health services, family strengthening and community outreach services, and victim witness treatment for families	http://santaclara.networkofcare .org/mh/services/agency.aspx? pid=ChamberlainsMentalHealt hServices 356 2 0

Name	Summary description	Website
Child Advocates of Silicon Valley	Supporting children in the foster care system	https://bemyadvocate.org/
Community Health Awareness Council (CHAC)	Counseling and prevention services	http://www.chacmv.org/
Community Solutions	Prevention, intervention, treatment, and residential services	https://communitysolutions.org/
Crestwood Behavioral Health	Offers clients and their families a continuum of care and treatment, from traditional psychiatric services to innovative recovery programs, geared towards community reintegration	https://crestwoodbehavioralhea lth.com/
Depression and Bipolar Support Alliance (DBSA)	Provides information on depression and bipolar disorder, online tools, and support groups	http://www.dbsalliance.org/
Discovery Counseling Center (Morgan Hill)	Provides free counseling for children in the local schools	http://www.mydiscoverycc.com /index.html
Eastern European Services Agency	Bilingual/bicultural family advocates and case managers addressing the needs of refugees and immigrants from Former Yugoslavia and Eastern Europe.	https://www.sccgov.org/ssa/op p2/22 resourceguide/22- 2.html#eesa
Eating Disorder Resource Center of Silicon Valley	Advocates for increased awareness and understanding of eating disorders, early diagnosis promotion, effective treatment, and for mental health parity legislation and effective insurance coverage	https://edrcsv.org/
El Centro de Bienestar	Mental health services at Gardner Family Clinic	https://gardnerfamilyhealth.org/ health-centers/gardner-160- east-virginia/
Ethnic Cultural Community Advisory Committees (ECCAC)	Provides linguistic and culturally competent outreach and education, advocacy and peer support to ethnic communities	www.sccbhsd.org/eccac
Gardner Family Care	Three locations and mobile program providing a full range of preventive and restorative services	gardnerfamilyhealth.org/
Gilroy Behavioral Health	Counseling and psychiatry	https://my.php.com/resource/gi lroy-behavioral-health

Name	Summary description	Website
Grace Community Center	Therapeutic services for adults with symptoms of mental illnesses and developmental disabilities	http://www.thefriendsofgrace.or
Hope Counseling Center Services	Provides counseling, case management, and psychiatric services to children, adolescents, young adults, adults, and senior citizens with a qualifying mental health diagnosis and a developmental disability	https://www.hopeservices.org/ our-services/counseling/
In-Home Supportive Services (IHSS)	Helps seniors and individuals with disabilities pay for in-home services such as housecleaning, personal care services, or meal preparation	http://www.cdss.ca.gov/In- Home-Supportive-Services
Jewish Family Services of Silicon Valley	Provides a variety of supportive services including aging services, refugee services, and career counseling	https://www.jfssv.org/
Josefa Chaboya de Narvaez Mental Health	Culturally proficient site providing services to primarily the adult and older adult Latinx and Vietnamese populations who have a severe mental illness	http://santaclara.networkofcare .org/mh/services/agency.aspx? pid=SantaClaraCountyMentalH ealthJosefaChaboyadeNarvae zMentalHealthCenter_356_2_0
Law Foundation of Silicon Valley Mental Health Advocacy Project	Legal services for people with mental health or developmental disabilities	http://www.lawfoundation.org/ mental-health-advocacy- project-mhap
LGBT Youth Space Drop-In Center	Helps homeless at-risk youth, ages 12 – 22, by providing food, clothing, personal hygiene items, counseling, living skills training, job readiness training, housing assistance, and health education	http://youthspace.org/
LifeMoves counseling	Provides counseling, psychotherapy, and somatic expression	https://lifemovescounseling.co m/
Mekong Community Center	Provides out-patient behavioral health services to Vietnamese clients and families	http://www.mekongcommunity. org/
Mental Health Urgent Care	Walk-in outpatient clinic for Santa Clara County residents who are experiencing behavioral health crisis	https://www.sccgov.org/sites/bhd/Services/Emergency/UrgentCare/Pages/default.aspx

Name	Summary description	Website
Momentum for Mental Health	Psychiatric care, medication management, and medications	https://www.momentumforment alhealth.org/
NAMI	Educates, advocates, and provides services for people with mental illnesses	https://www.nami.org/
NAMI (National Alliance on Mental Illness) Warmline	Behavioral health including veterans' services, senior services, and homeless services	namisantaclara.org/classes/warmline/
Parents Helping Parents	Provides help navigating special education and related services for children with special needs	https://www.php.com/
REACH Psychosis Early Intervention Program	promote independence and prevent onset of mental illness in youth population through early education and awareness, consistent treatment, and community support	https://www.reach4scc.org/
Rebekah's Children's Services (Gilroy)	Provides adoption, foster care, mental health, intensive family care, and work training services	http://www.rcskids.org/
Recovery Café	Healing community for those traumatized by addiction, homelessness, and mental health challenges	http://recoverycafesj.org/
Santa Clara County Behavioral Health Department Zephyr and Esperanza Self-Heop Centers	Operated by and for mental health consumers, centers provide confidential and supportive behavioral health services	https://www.sccgov.org/sites/bhd/info/PeerSupport/Self-HelpCenters/Pages/default.aspx
Santa Clara Valley Medical Center Sunnyvale Behavioral Health Center	Mental health services, case management, crisis intervention, and medication support for adults and children	http://santaclara.networkofcare .org/mh/services/agency.aspx? pid=SunnyvaleBehavioralHealt hCenter_356_2_0
Services for Brain Injury	Provides rehabilitation and vocational services to assist those with a traumatic brain injury	https://sbicares.org/
Silicon Valley Independent Living Center (SVILC)	Provides variety of services, programs, and advocacy for individuals with disabilities	http://www.svilc.org/
Sourcewise	Facilitates independent living by administering a database of pre-	http://www.mysourcewise.com/

Name	Summary description	Website
	screened in-home supportive services workers	
South Bay Project Resource	Partnership between family members, peers, clinicians and other stakeholders to improving psychosis-related supports	https://southbayprojectresourc e.org/
UJIMA Adult & Family Services	Provides recovery services to individuals and families struggling with alcoholism, drug addiction, and behavioral health problems	http://www.ujimafamily.org/
Uplift Family Services	Comprehensive behavioral and mental health treatment programs	https://upliftfs.org/
YMCA Silicon Valley Project Cornerstone	Supportive services for children and teens	https://www.ymcasv.org/project cornerstone/
Young Adult Transition Team at Las Plumas Mental Health	Multidisciplinary team that provides a range of services, including outreach and engagement, therapy, social-vocational supports, and referral to housing programs	https://www.sccgov.org/sites/bhd/info/CYF/Pages/cyf-fc-las-plumas-bhc.aspx

CANCER

Name	Summary description	Website
American Cancer Society	Cancer education and resource directory	https://www.cancer.org/about- us/local/california.html
Bonnie J. Addario Lung Cancer Foundation	Cancer education and research, awareness building	www.lungcancerfoundation.org
Bay Area Cancer Connections	Cancer education and support services	www.bayareacancer.org
Cancer CAREpoint	Cancer support services	https://www.cancercarepoint.org
Cancer Support Community	Cancer education, research, advocacy	www.cancersupportcommunity.org
Latinas Contra Cancer	Cancer prevention, outreach, and screening	http://latinascontracancer.org

Leukemia & Lymphoma Society	Cancer research resources and patient support, advocacy	www.lls.org/silicon-valley- monterey-bay-area
Vietnamese Reach for Health Coalition	Coalition of 16 agencies with a focus on cancer prevention in the Vietnamese community	www.viethealthcoalition.org

COMMUNITY & FAMILY SAFETY

Name	Summary description	Website
"We All Play a Role" in Safe and Peaceful Communities Campaign	Campaign to prevent violence	https://www.sccgov.org/sites/ph d/hi/shc/violence- free/Pages/vfc-home.aspx
AACI: Center for Survivors of Torture	Provides culturally competent services to torture survivors using a client centered approach which is multidisciplinary, holistic, and strengths based	http://cst.aaci.org/cst- services/services-for-torture- survivors/
Alum Rock Counseling Center CIPY program	case management, counseling, and group structured activities for at-risk, low-income youth ages 13 to 17. for young people with a history of involvement with the juvenile justice system and who need additional support to function in their family and community.	https://www.alumrockcc.org/programs/
Asian Americans for Community Involvement – Asian Women's Home	Serves survivors of domestic violence and human trafficking	https://aaci.org/wellness/women -home/
CHAC (Community Health Awareness Counseling)	Counseling services at all Sunnyvale School District schools, for Mountain View Whisman School District and Mountain View Los Altos School District	www.chacmv.org
Community Solutions	Healthy Communities Program - violence prevention and intervention services to high-conflict/ underserved children, youth, and families, Morgan Hill & Gilroy.	https://communitysolutions.org/
County of Santa Clara	East San Jose Prevention Efforts Advance Community Equity Partnership - PEACE Partnership	https://www.sccgov.org/sites/ph d/collab/sj-peace/Pages/sj- peace-home.aspx
Girl Scouts of Northern California Got Choices program	Prevention/intervention program to reduce risky behaviors and support informed decision-making in high-risk, disconnected, gang-	https://www.gsnorcal.org/en/ab out-girl-scouts/community-

Name	Summary description	Website
	impacted, and court-involved middle- and high- school girls	based-programs/got- choices.html
GoNoodle online lessons on bullying awareness	Activity recommendations to address bullying	https://support.gonoodle.com/ar ticle/319-recommendation- bullying
Healthy Teen Relationships Campaign in South San José/South County	Social marketing strategies and programming to prevent teen domestic violence	N/A
ICAN	Vietnamese parenting classes	http://www.ican2.org/social- programs#learn-more
Kaiser Permanente Educational Theatre Program	Delivers violence prevention programming and messaging to schools and in the community	share.kaiserpermanente.org/ed ucational-theatre-program/our- programs/
Lucile Packard Children's Hospital Safe Kids Coalition	Coalition working to reduce the number of unintentional injuries to children by providing prevention education, activities, and events	https://www.stanfordchildrens.or g/en/about/government- community/safe-kids
Lucile Packard Children's Hospital Suspected Child Abuse and Neglect (SCAN) team	Consults on child abuse cases, reviews all CPS referrals and consultations, provides inpatient and outpatient consultation services, and education for residents, medical students, and staff	http://childabuse.stanford.edu/s canteam.html
Next Door Solutions - Domestic violence shelters:	Emergency shelter that provides safe housing and crisis counseling for women and their children	http://www.nextdoor.org/services/housing-solutions/
Peace Builders Program	Youth violence prevention program	http://www.peacebuilders.com/
PlayWorks	Youth development program in elementary school that has positive impact on reducing violence	https://www.playworks.org/
Rebekah Children's Services	School-Based Violence and Substance Abuse Prevention Program (elementary school students in Gilroy Unified School District)	http://www.rcskids.org
SafeCare Home Visitation Services	Preventive intervention focused on promoting positive parenting and child development	https://www.cdph.ca.gov/Progra ms/CFH/DMCAH/CHVP/Pages/ default.aspx

Name	Summary description	Website
San José Mayor's Gang Taskforce	Coalition made up of local residents; city, county and state government leaders; school officials; community and faith-based organizations; and local law enforcement	http://www.sanjoseca.gov/index .aspx?NID=642
Santa Clara County Child Abuse Council	Seeks to prevent and respond to all forms of child abuse and neglect through community partnerships, education, collaboration, and advocacy	https://www.sccgov.org/sites/ca c/Pages/cac.aspx
Santa Clara County Domestic Violence Council	Acts in an advisory capacity to the Board of Supervisors to assure safety and restoration for victims of domestic violence, cessation of the violence, and accountability for batterers.	https://www.sccgov.org/sites/ow p/board/dvc/pages/dvc.aspx
Santa Clara County Human Relations Commission	Immigrant/naturalization legal services, advocacy, alternative dispute resolution, and community action/social advocacy groups	https://www.sccgov.org/sites/ce o/Pages/human-relations- commission.aspx
Santa Clara County Juvenile Probation Department programs	Domestic violence/family violence services, mental health services substance abuse services	https://www.sccgov.org/sites/pr obation/juvinst/Pages/sccjh.asp X
Santa Clara County Office of Women's Policy	Works to ensure that programs and services, and also systems and policy, support women's leadership, full equality, and advancement	https://www.sccgov.org/sites/owp
Santa Clara County Public Health Department	Safe and healthy communities division (violence and injury prevention) including anti-bullying resources for parents	https://www.sccgov.org/sites/phd/hi/shc/Pages/community-health-home.aspx
		hoolhealth/Pages/Bullying- Prevention.aspx
South County United for Health Leadership Team	Focuses on active and safe transportation, and parks and wellness	https://www.sccgov.org/sites/ph d/collab/scufh/Pages/scufh- home.aspx
South County Youth Taskforce	Provides safe and healthy opportunities for recreation and engagement in the Gilroy community	https://www.cityofgilroy.org/593/ South-County-Youth-Task- Force
Sunday Friends violence prevention classes	Fosters violence prevention through parenting classes, violence prevention classes, and stress management and health classes	https://www.sundayfriends.org/o ur-program/violence- prevention/index.html
Uplift Family Services counseling for all high schools in the	Provides early intervention and therapy to children, adolescents and families who are suffering from a mental health issue	https://upliftfs.org/service/school -linked-services/

Name	Summary description	Website
Campbell Union High School District		
Uplift Family Services Crisis Intervention Programs	Provides a variety of services to help children recover from traumatic experiences	https://upliftfs.org/our- services/service-types/crisis/
YMCA Silicon Valley / Project Cornerstone	In-school supportive services for children and teens	https://www.ymcasv.org/project cornerstone/html/schools.html
YWCA Support Network - Domestic violence shelter	Confidential emergency shelter	https://ywca-sv.org/confidential- emergency-shelter/

ECONOMIC SECURITY

Education, employment, and poverty. See Housing & Homelessness for those assets and resources.

Name	Summary description	Website
Bay Area Legal Aid	Provides free civil legal services to low-income residents of the Bay Area	baylegal.org
CalFresh	Federally known as the Supplemental Nutrition Assistance Program (SNAP), issues monthly electronic benefits that can be used to buy most foods at many markets and food stores	getcalfresh.org
Catholic Charities	Service areas: aging support, children & youth, homelessness and housing, immigration	www.catholiccharitiesscc.or
Center for Employment Training (CET)	Vocational school in San Jose	cetweb.edu/location/san- jose-ca/
Community Service Agencies (Mountain View/Los Altos, Sunnyvale, West Valley)	Social services agency providing a variety of services including emergency financial assistance and senior case management	www.csacares.org/

Name	Summary description	Website
Connect Center CA (Pro-match and Nova job centers)	Career resource programs for Bay Area professionals	promatch.org novaworks.org
Day Worker Center (Mountain View)	Connects day laborers and employers	www.dayworkercentermv.or
Emergency Assistance Network of Santa Clara County	Provides emergency financial assistance, free advice, and counseling to prevent evictions	www.needhelppayingbills.co m/html/santa_clara_emerge ncy_assistan.html
Occupational Training Institute	Prepares socio-economically disadvantaged students with career training and employment services	www.deanza.edu/oti/
Social Services Agency of Santa Clara County	Public agency providing social services to Santa Clara County residents	www.sccgov.org/sites/ssa
SparkPoint	Provides low-income Bay Area residents with free financial and career coaching and education	uwba.org/sparkpoint/
United Way Bay Area	Provides advocacy and services surrounding education and financial stability	uwba.org/
Veterans Administration employment center	Online tool for connecting transitioning Servicemembers, Veterans, and their families to career opportunities	www.va.gov/careers- employment/
Women, Infants, and Children (WIC) Nutrition Services	Provides Federal grants to States for supplemental foods, health care referrals, and nutrition education for low-income pregnant, breastfeeding, and non-breastfeeding postpartum women, and to infants and children up to age five	www.fns.usda.gov/wic/
Work 2 Future	Provides job trainings, career advice, and employment services	www.work2future.biz/

Food Resources

Name	Summary description	Website
Fresh Approach	Mobile food pantry	www.freshapproach.org/
Hope's Corner	Provides free breakfasts, lunches, and showers	www.hopes-corner.org/
Loaves and Fishes	Soup kitchens in San Jose	www.loavesfishes.org/
Meals on Wheels (The Health Trust and Sourcewise)	Provides meal delivery for older adults and adults with disabilities	healthtrust.org/services/me als-on-wheels/ fwww.mysourcewise.com/m eals
Salvation Army	Provides a variety of services including adult rehabilitation, family counseling, and housing/residence services	www.salvationarmyusa.org/ usn/
Santa Maria Urban Ministries	Serves low-income families with free food, clothing and educational services	www.santamariasj.org/
Second Harvest Food Bank	Food bank in Santa Clara and San Mateo counties	www.shfb.org
St. Joseph's Cathedral	Provides primary health care for the homeless	www.stjosephcathedral.org/ ministries/social-ministry/
St. Joseph's Family Center	Provides hot meals, a food pantry, and homeless prevention and outreach services in Gilroy	stjosephsgilroy.org/
St. Vincent De Paul	Provides homeless services, housing and food assistance, and prison reentry services	www.svdp.org
The Food Connection	Hotline and online directory to find neighborhood food resources, including food pantries, hot meal sites and children's summer meal locations.	www.shfb.org/get-food/
Valley Verde	Provides families with intensive support to grow fresh, healthy produce at home	www.valleyverde.org/

ENVIRONMENT

Assets

Name	Summary description	Website
Acterra	Provides environmental education in the areas of energy and climate change, corporate sustainability, and advocacy	https://www.acterra.org/
Audubon Society of Santa Clara County	Promotes conservation and provides community education surrounding birds and other wildlife	http://www.scvas.org/
California League of Conservation Voters	Provides voter education and legislative advocacy	http://www.ecovote.org/
Canopy	Supports efforts to plant and care for trees	http://canopy.org/
Canopy	Promotes the growth of urban tree canopy in Midpeninsula communities	canopy.org
Committee for Green Foothills	Monitors local land issues and educates decision-makers and political candidates	www.greenfoothills.org
Peninsula Open Space Trust	Advocates for public land access, redwoods preservation, and supporting sustainable agriculture	https://openspacetrust.org/
San Francisquito Watershed Council	Independent regional government agency united by its watershed and floodplain. Reduce proven flood threats, enhance ecosystems and recreational opportunities, and connect communities.	http://sfcjpa.org/
Sierra Club – Loma Prieta Chapter	Promotes environmental conservation and political action.	https://www.sierraclub.org/loma- prieta
The Santa Clara Valley Open Space Authority	Protects open spaces, natural areas, and working farms	https://www.openspaceauthority.org/

HEALTH CARE ACCESS AND DELIVERY

Name	Summary description	Website
Peninsula Healthcare Connection	Community health center for homeless and low-income residents in Palo Alto	www.peninsulahcc.org/

Planned Parenthood Mar Monte	Health center providing range of reproductive and general health services	https://www.plannedparenthoo d.org/planned-parenthood-mar- monte
Ravenswood Family Health Center	Provides culturally sensitive, integrated primary and preventative health care to all, regardless of ability to pay or immigration status	www.ravenswoodfhc.org/
Regional Medical Center of San Jose	Medical Center in San Jose	regionalmedicalsanjose.com/
RotaCare Bay Area – RotaCare San Jose	Free medical clinic in San Jose	www.rotacarebayarea.org/sanj ose
Saint Louise Regional Hospital	Hospital in Gilroy	saintlouiseregionalhospital.org
Santa Clara Valley Health & Hospital System	Providers, clinics, and hospital in Santa Clara county	www.scvmc.org/Pages/home.a spx
School Health Clinics of Santa Clara County	Health clinics aimed at low-income community	www.schoolhealthclinics.org/
Stanford Health Care	Network of 60+ clinics across the Bay Area	stanfordhealthcare.org
VA Hospital Menlo Park (U.S. Department of Veterans Affairs)	Veterans hospital in Menlo Park	www.paloalto.va.gov/locations/ menlopark.asp
VA Palo Alto Health (U.S. Department of Veterans Affairs)	Veterans hospital in Palo Alto	www.paloalto.va.gov/
Vietnamese Reach for Health Coalition	Promotes health equity among Vietnamese Americans through advocacy, education, and collaborative efforts	http://viethealthcoalition.org/

HEALTHY EATING/ACTIVE LIVING

See Economic Security for free food resources.

Assets

Name	Summary description	Website
Bay Area Nutrition and Physical Activity Collaborative (BANPAC)	Addresses the health impacts of sugary beverages	http://banpac.org/
California WALKS Program	Partners with state agencies, organizations, and communities to support pedestrian safety	https://californiawalks.org/
Community Alliance with Family Farmers (CAFF) Foundation: Expanding Farm to School	Integrates locally-sourced food in school meals and increases procurement of locally-sourced produce	https://www.caff.org/progra ms/ftc/farm-to-school/
Green Belt Alliance	Builds support behind public policy and planning that supports open space conservation and smart urban growth	https://www.greenbelt.org/s an-jose/
Pacific Institute	Public health and environmental justice advocacy and research in land use and transportation planning	https://pacinst.org/
Santa Clara County Diabetes Prevention Initiative	Ensures that county residents with pre- diabetes are identified and connected to prevention education and community healthy eating and active living resources	https://www.sccgov.org/site s/phd/collab/dpi/Pages/dpi.a spx
Santa Clara County Office of Education's Safe and Healthy Schools Dept.	Provides services to stakeholders to ensure healthy and equitable outcomes for student success.	https://www.sccoe.org/depts/schoolhealth/Pages/default.aspx
Sunnyvale Collaborative	Information network aimed at preventing and reducing childhood obesity	http://www.pamf.org/ynp/coll aborative/
YMCA National Diabetes Prevention Program	Small-group program helping people with pre- diabetes eat healthier, increase their physical activity, and lose weight	http://www.ymca.net/diabete s-prevention

Name	Summary Description	Website
Asian Americans for Community Involvement Clinic	Diabetic case management	aaci.org

Name	Summary Description	Website
Boys and Girls Clubs of Silicon Valley	Offers variety of fitness programs including Fit Kidz: Mind Body and Soul	https://www.bgclub.org/
Breathe CA: Let's Get Moving to School	At five schools, increasing number of students who walk and bicycle to school	www.breathebayarea.org/
Children's Discovery Museum: Rainbow Market Project	Offers an exhibit to support children and families in exploring healthy eating	https://www.cdm.org/visit/ex hibits/rainbow-market/
Choices for Children: 5 Keys for Child Care	Online training module for child care providers to improve feeding knowledge and behaviors	https://www.choicesforchildr en.org/
Community Service Agencies (Sunnyvale, Mountain View & West Valley)	Challenge Diabetes Program	www.csacares.org/services/ challenge-diabetes- program/
Community Service Agency Mountain View	Provides nurse case management and social work case management to help older adults better manage diabetes	www.csacares.org
County of Santa Clara Parks and Recreation Department	Offers various active living programs and bilingual outreach Program, bilingual outreach	www.sccgov.org/sites/parks
Departments of Parks, Recreation, & Neighborhood Services	Offers exercise programs	www.sanjoseca.gov/index.a spx?NID=204
FIRST 5 Family Resource Centers	Provides nutrition and physical activity programming	www.first5kids.org/
Fit Kids Foundation (Fit Kids Program)	Provide structured physical activity programs for underserved children	https://fitkids.org/
Gardner Clinic	Offers diabetes management program – Down with Diabetes	gardnerfamilyhealth.org/
Happy Hollow Park and Zoo Eat Like a Lemur Project	Provides healthy foods in their cafe and showcase opportunities for increased physical activity around the park	https://happyhollow.org/index.cfm
Healthier Kids Foundation	Provides parent education series: 10 Steps to a Healthier You	hkidsf.org/
Healthy Kids	Provide weight management classes	www.scfhp.com/healthcarep lans/healthy-kids

Name	Summary Description	Website
Indian Health Center of Santa Clara Valley	Offers health intervention, weight management, diabetes and pre-diabetic counseling, and diabetic management programs	www.indianhealthcenter.org
Kaiser Permanente Educational Theatre Program	Obesity prevention programming and messaging to schools and in the community	share.kaiserpermanente.org /educational-theatre- program/our-programs/
Kaiser Permanente Farmer's Markets	Farmer's market open to community	https://healthy.kaiserperman ente.org/static/health/en- us/landing_pages/farmersm arkets/in-northern- california.htm
Lucile Packard Children's Hospital Pediatric Weight Control Program	Group behavioral and educational program teaching healthy eating and exercise habits for overweight children, adolescents, and their families.	https://www.stanfordchildrens.org/en/service/pediatric-weight/program/overview
Our City Forest fruit tree stewardship programs	Benefits community by promoting growing one's own food and giving away food	http://www.ourcityforest.org
Playworks	Helps kids to stay active and build social and emotional life skills through play	www.playworks.org/
Project Access	Health & Wellness Program for low-income Families	https://www.project- access.org/
San Francisco Planning & Urban Research (SPUR) Double Up Food Bucks	Provides matching funds so that families and individuals participating in the CalFresh program can buy more fresh produce	https://www.spur.org/feature d-project/double-food- bucks-california
Santa Clara County Public Health Department	Offers nutrition education	www.sccgov.org/sites/phd
Santa Clara County Public Health Department Breastfeeding Program	Provides education, training public educators, and lactation consultants	www.sccgov.org/sites/phd/h i/pbp/pages/breastfeeding.a spx
School Health Clinics of Santa Clara County	Offers nutrition education	www.schoolhealthclinics.org
Second Harvest Food Bank	Provides nutrition education	www.shfb.org

Name	Summary Description	Website
Silicon Valley HealthCorps	Develops community and school-based gardens, and farm to school programs	https://edibleschoolyard.org/ program/silicon-valley- healthcorps
Somos Mayfair: In Our Hands, Family Wellness Imitative	Foster daily exercise, guided by promotores, in San José Mayfair neighborhood	https://www.somosmayfair.o
Stanford Hospital and Clinics Strong for Life	Free exercise classes at senior centers	https://stanfordhealthcare.or g/medical-clinics/aging- adult-services.html
Sunnyvale Community Services	Expanded access to nutrition and health resources	https://svcommunityservices .org/
Sunnyvale Community Services: Fresh from the Farm	Provides low-income families fresh produce, nutrition education, farm and gardening experiences, and community-building activities	https://svcommunityservices .org/
The Health Trust (Food is Medicine)	Provides medically-tailored, home-delivered meals appropriate for individual's chronic diseases	https://healthtrust.org/servic es/food-is-medicine/
THINK Together	Healthy living program in Alum Rock and San Jose School Districts	https://www.thinktogether.or g/
Various organizations	Early childhood feeding practices parenting classes ("5 Keys to Raising a Happy, Healthy Eater")	https://www.sccgov.org/site s/phd/collab/cfc/Documents/ cfc-10sofp-eng.pdf
Various senior centers: Chronic disease self- management workshops	Education workshop attended by people with a variety of chronic health conditions	https://www.selfmanagemen tresource.com/
Veggielution: Healthy Food Access and Engagement for Low- Income Families	Hands-on learning, physical activity, fresh fruits and vegetables for individuals and families in low-income East San José neighborhoods	http://veggielution.org/
West Valley Community Services Hospitals and Community Clinics	Healthy eating programs including Raising a Healthy Eater	https://www.wvcommunityservices.org/

HOUSING & HOMELESSNESS

Assets

Name	Summary description	Website
"All the Way Home"	Campaign to End Veteran Homelessness in the City of San José and Santa Clara County	destinationhomesv.org/allthe wayhome/
Abode Services	Supportive housing initiative for chronic homelessness	www.abodeservices.org/
Catholic Charities	Service areas: aging support, children & youth, homelessness and housing, immigration	www.catholiccharitiesscc.org
Community plan to end homelessness in Santa Clara County	Five-year, community-wide roadmap to ending homelessness	https://www.sccgov.org/sites/ osh/ContinuumofCare/Repor tsandPublications/Pages/Co mmunity-Plan-to-End- Homelessness.aspx
Destination Home	Resources and initiatives to end homelessness in Santa Clara county	https://destinationhomesv.or
MyHousing.org	Website to find affordable and supportive housing	MyHousing.org
Palo Alto Housing Corporation	Resource and provider of affordable housing and below market rate housing programs	http://pah.community/
Santa Clara County Housing Authority	Administers federal rental assistance programs	https://www.scchousingauth ority.org/
Santa Clara County Housing Task Force		https://www.sccgov.org/sites/osh/HousingandCommunity Development/Pages/home.a spx
Santa Clara County Office of Supportive Housing	Mission to increase the supply of affordable housing and supportive housing for extremely low income and /or special needs households	https://www.sccgov.org/sites/osh
VA Housing Initiative		https://www.va.gov/homeless/housing.asp

Name	Summary Description	Website
American Vets Career Center	Provides veterans with job assistance programs, as well as health and substance abuse services.	https://www.usvetsinc.org/portfolio-posts/career-centers/
Bill Wilson Center	Emergency shelter for youth	https://www.billwilsoncenter.o

Name	Summary Description	Website
Casa de Clara	Services to women and children in downtown San José including shelter, food, clothing, and referrals for housing, employment, and counseling	http://www.test.sjcw.org
Catholic Charities Housing	Affordable housing units	https://www.catholiccharities scc.org/housing
Chinese Community Center of the Peninsula	Charitable and educational programs for the Chinese communities of San Mateo and Santa Clara counties.	http://www.chineseamerican cf.org/organizations/chinese- americans-center-peninsula/
Community Service Agency Homeless Prevention Services	Emergency financial assistance for rent and utilities, as well as homeless services	https://www.csacares.org/services/emergency-financial-rent-utility-assistance/
Community Services Agency emergency shelter	Provides emergency financial assistance and homeless services	www.csacares.org
Destination Home	Resources and initiatives to end homelessness in Santa Clara county	https://destinationhomesv.or
Downtown Streets Team	Homeless and low-income men and women work to receive non-cash stipends to cover basic needs, case management, and employment services to find housing and jobs	http://streetsteam.org/
Dress for Success	Provides interview suits and job development	https://dressforsuccess.org/
Gilroy Compassion Center	Services include day center, legal campsite program, and safe parking program	https://gilroycompassioncent er.org/
Goodwill Silicon Valley	Helps veterans and their families who are homeless or at risk of becoming homeless overcome barriers to housing	https://goodwillsv.org/missio n-services/vfs-program/
HomeFirst	Network of shelters, youth centers, and outreach programs	https://www.homefirstscc.org
HomeFirst (Formerly EHC Life Builders Emergency Housing Consortium)	Network of shelters, youth centers, and outreach programs	https://www.homefirstscc.org
Hope Services	Assists adults with developmental disabilities to achieve employment by matching them with local businesses	https://www.hopeservices.or g/our-services/work- services/community- employment/
Housing Opportunities for Persons with AIDS	Federal program dedicated to the housing needs of people living with HIV/AIDS and their families	https://www.hudexchange.inf o/programs/hopwa/
InnVision the Way Home	Provides interim housing and supportive services for homeless families and individuals	https://lifemoves.org/

Name	Summary Description	Website
Life Moves (Homeless Housing)	LifeMoves provides interim housing and supportive services for homeless families and individuals	https://lifemoves.org/
Love Inc.	Religious organization that helps churches help people with material, emotional, or relational poverty in their local communities	https://www.loveinc.org/
New Directions	Hospital and community-based case management program for individuals with complex medical and psychosocial needs	https://www.ndbh.com/
New Hope House	Christian organization providing "clean and sober" shelter, meals, laundry, phone and other services.	http://www.thenewhopehous e.org/
NOVA Workforce development	Federally funded employment and training agency	https://novaworks.org/
Rebuilding Together	Helps preserve affordable homeownership through free home repairs and modifications	https://rebuildingtogether.org
Sacred Heart Community Services	Provides home repairs and weatherization, as well as rental, deposit, and utility assistance	https://sacredheartcs.org/programs/housing/
Salvation Army	Provides a variety of services including adult rehabilitation, family counseling, and housing/residence services	www.salvationarmyusa.org/usn/
Senior Housing Solutions	Provides safe, affordable housing with professional case management services	https://www.publichousing.co m/details/CA- Senior Housing Solutions
St. Joseph emergency assistance	Provides rental assistance to low income individuals or families on a one time basis only to help with a rent	https://stjosephsgilroy.org/need-help/emergency-rental-assistance/
Sunnyvale Community Services	Financial assistance includes help with rent, rental deposits, utility bills, medically-related bills, bus passes, gas vouchers and pass-through direct assistance	https://svcommunityservices. org/about-our-services/
The Health Trust Housing for Health	Helps people living with HIV/AIDS and homeless individuals get housed and provides them with intensive case management and health and wellness services	https://healthtrust.org/provider/housing/
Unity Care—foster youth employment assistance	Mentor and engage youth and families in finding gainful employment	https://www.unitycare.org/employment/
Unity Care—foster youth housing	Provides safe, affordable, and supportive housing for foster youth ages 16–17	https://www.unitycare.org/housing/

Name	Summary Description	Website
West Valley Community Services emergency assistance	Provides transitional housing and supportive services, and has emergency financial aid for paying rent or other costs, such as utilities	https://www.wvcommunityservices.org/housing

TRANSPORTATION & TRAFFIC

Assets

Name	Summary description	Website
Cal Train	Commuter rail line on the San Francisco Peninsula and in the Santa Clara Valley	www.caltrain.org
Santa Clara Valley Transit Authority (VTA)	Responsible for public transit services, congestion management, specific highway improvement projects, and countywide transportation planning	www.vta.org
Silicon Valley Bicycle Coalition – Advocacy	Discusses local biking policy issues	https://bikesiliconvalley.org/advocate/
Silicon Valley Bicycle Coalition (formerly Santa Clara Valley Bicycle Coalition)	Source for bicycling information in Santa Clara and San Mateo Counties	https://bikesiliconvalley.org/
Silicon Valley Leadership Group – Advocacy	Promotes water infrastructure, zero- emission vehicles, SF Bay restoration and resilience efforts, and greenhouse gas reductions	https://svlg.org/workplan/
SPUR - Advocacy	Advocates for a sustainability and resilience agenda including greenhouse gas reduction and urban watershed restoration	https://www.spur.org/policy- area/sustainability-resilience

Name	Summary description	Website
Avenidas	Provides transportation services for older adults	https://www.avenidas.org/prog rams/door-to-door/
City Team Ministries	Provides food and shelter to adults and children	www.cityteam.org
Community Services Agency	Provides emergency housing assistance, homeless services, and senior case management, as well as other services	www.csacares.org
El Camino Hospital Roadrunners	Transportation is provided for medical, dental, or any health related appointments	https://www.elcaminohospital. org/services/roadrunners- transportation
Heart of the Valley – Escorted Transportation	Assists seniors (65+) in West Santa Clara Valley with escorted transportation, handyman tasks, and computer support	https://servicesforseniors.org/services-programs/

Name	Summary description	Website
Love Inc.	Religious organization that helps churches help people with material, emotional, or relational poverty in their local communities	https://www.loveinc.org/
Mountain View Community Shuttle	provides free transportation between residential neighborhoods, senior residences and services, city offices, library, park and recreational facilities, medical offices, shopping centers, and entertainment venues throughout Mountain View	https://mvcommunityshuttle.co m/
Outreach & Escort, Inc.	Non-emergency medical transportation for individuals with disabilities, as well as transportation assistance for older adults	http://www.outreach1.org/
Peninsula Family Services –	Ways to Work vehicle loan program	https://www.peninsulafamilyservice.org/tag/ways-to-work/

Appendix D. Health Need Profiles

Health Care Access & Delivery

What's the issue?

Access to health care is important for everyone's well-being and quality of life.¹ "Access" generally means a patient has a sufficient number of health care providers available locally, reliable transportation to medical appointments, and adequate insurance (or can otherwise afford services and medications). "Delivery" refers to the timeliness, standards, transparency, and appropriateness with which providers render services. Too often, common medical conditions that could be controlled through preventive care and proper management—such as asthma, cancer, and heart disease/stroke—are instead exacerbated by barriers to access and/or delivery, which can lead to premature death.

What does the data show?

In the KFH-San José service area, the rate of Federally Qualified Health Centers, community assets that provide health care to vulnerable populations, is 1.2 per 100,000 people, which is more than 50% lower than the state average of 2.5 per 100,000.² Perhaps related to this, a smaller percentage of service area residents (70%) have had a recent primary care visit than the average Californian (72%). Ethnic disparities are also apparent in the KFH-San José service area. Black Medicare enrollees experience higher

continued >>

Ltholo Diobor	ITIAA! DEAL	IONTINIO I ORO	tor Modio	are Beneficiaries	
		ennve vare		are benendane:	

HEALTH NEED INDICATOR	STATE AVERAGE	SERVICE AREA	WHITE	BLACK
Breast Cancer Screening (mammogram, females aged 67 and older)	60%	62%	62%	58%
Diabetes Management (hemoglobin A1c test, patients with diabetes)	82%	85%	86%	79%
Preventable Hospital Events Rate (per 1,000 patients)	35.9	27.7	26.9	38.7

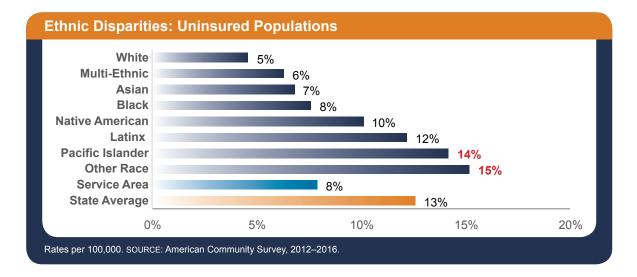
SOURCE: Dartmouth Atlas of Healthcare, 2014.

Limited English Proficiency San Jose Sierr Open San Preserve Open Sanda Cruz Henry W Common Community Survey, 2012–2016. Legend: more than 29.7 29.7 to 24.1 24.1 to 18.6 18.6 to 13.1 13.1 to 7.58 7.58 or less Percent (lower value is better)

KEY DISCOVERY

1 in 5

The approximate number of people (21%) in Santa Clara County aged 5 or older who have limited English proficiency. This exceeds the state average (19%). Language can create a barrier to access.³



rates of preventable hospital events and lower rates of diabetes management and breast cancer screening than White Medicare patients. In the service area, Latinx residents and people of "Other" ethnicities are most likely to be uninsured.4

There are certain neighborhoods in the KFH-San José service area where high proportions of residents have limited English proficiency.⁵ Orange and red areas in the map on the previous page highlight communities where higher-than-average percentages of linguistically isolated residents are located.

What does the community say?

KFH-San José service area residents and local experts (who participated in a community health needs assessment sponsored by Kaiser Permanente) identified health care access and delivery as high priorities. Although the service area has high rates of insurance and available providers, the community reported that health care is often unaffordable. Those who do not receive insurance subsidies often lack the resources to pay for medical care. Service providers believe that undocumented immigrants have been accessing health care less often in recent years due to the political climate and fear of being identified and deported. They also expressed concerns over recruiting and retaining staff (especially bilingual employees) because of the high "Our immigrant and refugee communities, given the [political] climate right now and the anxiety that they're all experiencing, ... at our clinic we're seeing people just not showing up for services." HEALTH CARE PROVIDER

¹Office of Disease Prevention and Health Promotion. (2015). http://www.healthypeople.gov

cost of living in the Bay Area.

²U.S. Centers for Medicare and Medicaid Services. (2016).
 ³U.S. Census Bureau, American Community Survey. (2012–2016).
 ⁴Other" is a U.S. Census category for ethnicities not specifically called out in data sets.

⁵Limited English Proficiency indicates the percentage of the population age 5 and older that is linguistically isolated (speaks a language other than English at home and speaks English less than "very well"). On average, statewide, nearly 22% of the population is linguistically isolated.





Asthma

What's the issue?

Cancer, Asthma and other common respiratory conditions affect a person's ability to breathe. Asthma inflames the airways, causing them to swell and narrow, which leads to breathing problems. Symptoms can range from mild to life-threatening. Proper management of asthma can involve access to medical specialists, using "controller" or "quick-relief" medications, and avoiding asthma triggers, such as poor air quality, pollen, mold, smoke and its residue, animal dander, and pest-generated allergens. According to the American Lung Association, "the most common risk factors for developing asthma [are] having a parent with asthma, having a severe respiratory infection as a child, having an allergic condition, or being exposed to certain chemical irritants or industrial dusts in the workplace.

What does the data show?

Nearly one in six adult residents of the KFH-San Jose service area has asthma, compared with about one in seven statewide. Significant ethnic, geographic, and age-related disparities in asthma are apparent in Santa Clara County. Black residents are hospitalized for asthma at nearly double the state rate, and Black adolescents are more likely to report asthma attacks than their peers of other races.^{7,8} Filipinos report asthma diagnoses at a disproportionately high rate.⁹ Children who live in Gilroy are most likely to visit the emergency department for an asthma attack.⁷

Asthma Hospitalizations						
HEALTH NEED INDICATOR	STATE AVERAGE	SERVICE AREA				
Asthma Hospitalizations (percent of total discharges)	0.88%	0.80%				
Under Age 1	0.13%	0.14%				
Aged 1–19	4.27%	4.47%				
Aged 65+	0.77%	0.88%				
SOURCE: California Office of Statewide Health Planning a	nd Development, Patient [SOURCE: California Office of Statewide Health Planning and Development, Patient Discharge Data, 2011.				

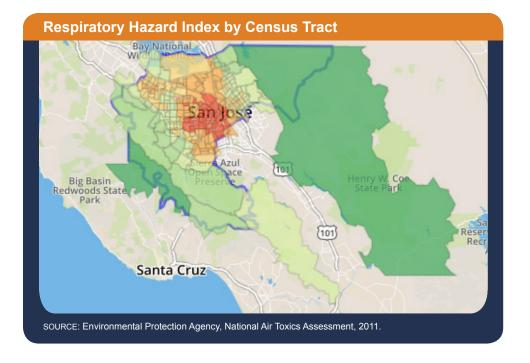
The KFH-San Jose service area scores 2.5 on the respiratory hazard index, which indicates that local residents are 14% more likely than the average Californian to be exposed to toxins in the air posing non-cancerous health risks (such as aggravating asthma). The map on the next page shows areas where the respiratory hazard is highest.

continued >>

KEY DISCOVERY

16.5%

Asthma prevalence among adults in the KFH-San Jose service area is higher than the state average of 14.8%.6



What does the community say?

KFH-San Jose service area residents and local experts (who recently participated in a community health needs assessment sponsored by Kaiser

Permanente) did not specifically identify respiratory conditions as a health need. However, participants talked about the contribution of traffic to air pollution and its related health impacts. Participants also expressed general concern about the difficulties that children and immigrants experience in accessing specialist care.

SOURCES

¹U.S. National Library of Medicine. (2018). *Lung Disease*. ²The Mayo Clinic. (2018). *Asthma Overview*.

3Centers for Disease Control and Prevention. (2018).

⁴Asthma and Allergy Foundation of American. (2018). Asthma Capitals 2018.

⁵American Lung Association. (2018). Asthma Risk Factors. 2018.

⁶UCLA Center for Health Policy Research, California Health Interview Survey. (2014). ⁷Santa Clara County Public Health Department. (2017). Status of Children's Health: Santa Clara County 2016.

⁸Santa Clara County Public Health Department. (2015). Status of African/African Ancestry

Health: Santa Clara County 2014 Report.

Santa Clara County 2014 Report.

Santa Clara County Public Health Department. (2018). Asian and Pacific Islander Health Assessment 2017, Santa Clara County.

"The cars are backed up every day on [Highway] 101, a mile from my house. *It contributes to all* this pollution, which is bad for health." COMMUNITY MEMBER





Behavioral Health

What's the issue?

Emotional and psychological well-being are important to every person's capacity to maintain healthy relationships and function in society. "Well-being" generally means having positive emotions or moods, not feeling overwhelmed by negative emotions, and experiencing satisfaction and fulfillment in life. Roughly one in five adults in the U.S. is coping with a mental illness. Common disorders such as depression and anxiety can affect self-care. Likewise, chronic diseases can negatively affect mental health. So too can substance use. Substance use can lead or contribute to other social, physical, mental, and public health problems, including domestic violence, child abuse, suicide, car accidents, and HIV/AIDS.

What does the data show?

IIn KFH-San José service area, concerns about mental health and well-being as well as substance use are prevalent. Socializing can promote personal well-being.⁵ Statistical data suggest that access to social groups—recreational clubs, business or professional associations, civic organizations—is lower in the KFH-San José service area than the state average, which may negatively affect residents' mental health. With regard to substance use, a greater proportion of all motor vehicle crash deaths in the service area were due to drunken driving, compared to the state average.

Selected Behavioral Health Indicators

HEALTH NEED INDICATOR	STATE AVERAGE	SERVICE AREA
Impaired Driving Deaths	29%	30%
Social Associations (per 10,000 residents)	6.5	4.2

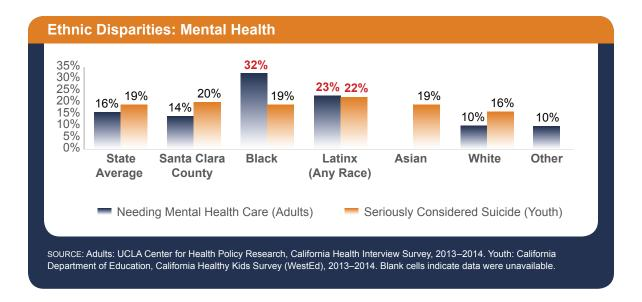
SOURCES: Deaths: National Highway Traffic Safety Administration, Fatality Analysis Reporting System, 2011–2015. Associations: U.S. Census Bureau, County Business Patterns, 2015.

Ethnic disparities exist across multiple behavioral health indicators. Age-adjusted rates of suicide in Santa Clara County are highest among residents who are Pacific Islander (12.8 suicides per 100,000), followed by Whites (11.6); both figures are higher than the state rate (10.3).⁶ Black and Latinx individuals in the county report needing mental health care in proportions much higher than the state average. Latinx adults in Santa Clara County have higher rates of binge drinking and are more likely to use marijuana compared to adults of other ethnicities.⁷ The percentages of Black (7%) and Latinx (9%) youth using e-cigarettes are greater than that of county youth overall (6%).⁸

continued >>

KEY DISCOVERY

The proportion of Latinx high school students in Santa Clara County who have considered suicide, which exceeds the averages for the state (19%) and county (20%).9



What does the community say?

KFH-San José service area residents and local experts (who recently participated in a community health needs assessment sponsored by Kaiser Permanente) identified behavioral health as a high priority. The co-occurrence of mental health and substance use emerged as a common theme. The community cited a lack of services, including preventative mental health and detox centers, as a major concern. Economic insecurity, including housing instability, was discussed as a driver of poor mental health and substance use, and vice versa: Not receiving treatment for behavioral health problems can lead to economic insecurity, community members said. Service providers described experiencing challenges with health systems established to support people with behavioral health conditions.

<u>"We're seeing [mental</u> health issues] more in small children, too. ... They're adding therapists in the schools because they're having second-graders cutting themselves." -SERVICE PROVIDER

SOURCES

¹Office of Disease Prevention and Health Promotion. (2018). Mental Health and Mental Disorders.

²Centers for Disease Control and Prevention. (2018). Learn About Mental Health. ³Lando, J., & Williams, S. (2006). A Logic Model for the Integration of Mental Health Into Chronic Disease Prevention and Health Promotion. *Preventing Chronic Disease*. 2006 Apr;

World Health Organization. (2018). Management of Substance Abuse.
 Putnam, R. (2000.) Bowling Alone.
 California Department of Public Health, Death Public Use Data. (2010–2012).

7Santa Clara County Public Health Department. (2015). Partners for Health Santa Clara County: Community Health Assessment-Community Health Improvement Plan 2015–2020.

⁸California Department of Education, California Healthy Kids Survey (WestEd). (2013–2016). ⁹California Department of Education, California Healthy Kids Survey (WestEd). (2013–2014).





Cancer

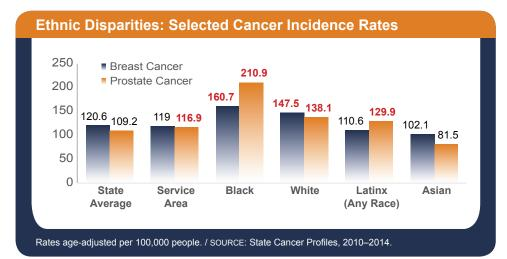
What's the issue?

Cancer, in all of its forms, is the second-leading cause of death in the U.S.¹ High-quality screening can reduce cancer rates. Yet health disparities related to cancer contribute to higher death rates for low-income residents and ethnic minorities than other people. Delivery issues in cancer screening and follow-up care exacerbate the problem. Poverty and the lack of health insurance and screening are strongly related.² Although personal, behavioral, and environmental factors are significant (for example, a smoker is exposed to known carcinogens), the most important risk factors for cancer are not having health insurance and being of low socioeconomic status.³

What does the data show?

In the KFH-San José service area, the incidence rates for several types of cancer—breast, colon, and lung—are lower than California benchmarks, perhaps because of significantly lower than average alcohol and cigarette use, two major risk factors. The prostate cancer incidence rate (116.9 per 100,000 males), however, is 7% higher than the state average (109.2).

Ethnic disparities exist as well. Black residents of the KFH-San José service are far more likely to be diagnosed with prostate or breast cancer than residents of other races. Their



Breast Cancer Screening

HEALTH NEED INDICATOR	BENCHMARK	SERVICE AREA	WHIITE	BLACK
Breast Cancer Screening (Mammogram) among Medicare Beneficiaries	60%	62%	62%	58%

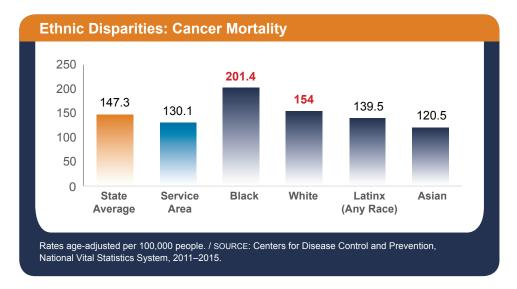
SOURCE: Dartmouth Atlas of Healthcare (2014).

continued >>

KEY DISCOVERY

The cancer mortality rate differential for Black residents over the KFH-San Jose service area's average of 149.0 per 100,000 people.⁵

cancer mortality rate is higher as well. This suggests that complex factors such as socioeconomic status (access to screenings) and ethnicity may contribute to higher cancer incidence.



What does the community say?

Despite significant disparities in cancer incidence and mortality rates, KFH-San José service area residents and local experts (who recently participated in a community health needs assessment sponsored by Kaiser Permanente) did not identify cancer as a health need. This may be because the rates of certain types of cancer and cancer mortality overall are lower than the statewide averages, perhaps the result of prevention initiatives. Community members did express an awareness that certain lifestyle choices and behaviors, such as maintaining a healthy diet and exercising

SOURCES

¹Centers for Disease Control and Prevention. (2017). Leading Causes of Death.

²Fiscella, K., et al. (2011). Eliminating Disparities in Cancer Screening and Follow-Up of Abnormal Results: What Will It Take? *Journal of Health Care for the Poor and Underserved*, 22(1): 83–100.

³National Cancer Institute. (2018). *Cancer Disparities*.

regularly, may help reduce the risk of cancer.

⁴UCLA Center for Health Policy Research, California Health Interview Survey. (2015–2016). ⁵Centers for Disease Control and Prevention, National Vital Statistics System. (2011–2015). "Cancer health disparities are further compounded by greater delays in diagnostic evaluation among minority patients ... and by suboptimal treatment among poor and minority patients diagnosed with cancer."

—RESEARCHERS FISCELLA,

FT AL 2





Economic Security

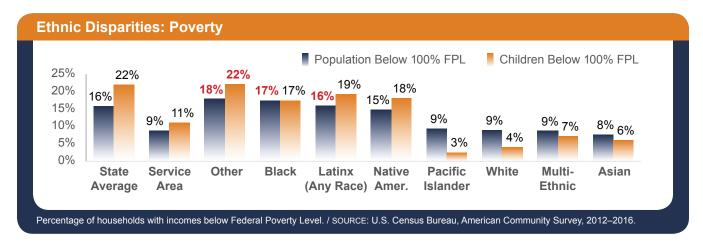
What's the issue?

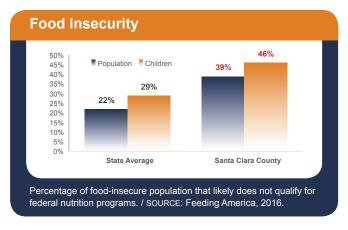
Economic security is one of the most widely recognized social determinants of health. Higher incomes and a secure social support system—families, friends, communities—play a significant role in people's overall well-being. Access to economic security programs such as SNAP (Supplemental Nutrition Assistance Program, formerly referred to as food stamps) results in better long-term health outcomes. Despite this, childhood poverty has lasting effects: Even after conditions improve, it results in poorer health outcomes over time.

What does the data show?

In the KFH-San José service area, economic security—especially as it relates to the high cost of living in Santa Clara County—is a major community concern (see next page). Although the rates of poverty and income inequality in the service area are better than those statewide, significant ethnic disparities exist.

continued >>

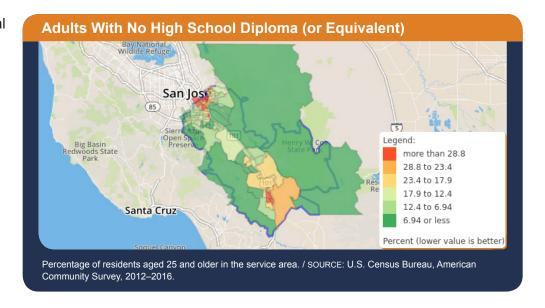




KEY DISCOVERY

The percentage of Black children in the KFH-San José service area who live in poverty is over four times higher than that of White kids (4%).4

Income and educational attainment are strongly associated.5 Education indicators, which are predictors of economic security, are lower among ethnic minority groups in the KFH-San José service area. Although countywide high school graduation rates overall are high and stable, rates are much lower for Latinx and Native American residents.6



The percentage of county residents with food insecurity who do not qualify for federal assistance (39%) significantly exceeds the benchmark (22%). Both percentages are 7 points higher for children. One in four Latinx households in Santa Clara County has received food from a food bank in recent years.7 Finally, the rate of banking institutions (1.9 per 10,000 people) in the KFH-San José service area is 90% lower than the state average, suggesting that local access to the tools and support needed to realize economic stability could be more inclusive.8

What does the community say?

KFH-San José service area residents and experts (who participated in a community health needs assessment sponsored by Kaiser

Permanente) identified economic security as a top priority. A common theme was the financial stress caused by the high cost of living. They expressed concern for low-income residents and said families are making hard choices about how to spend remaining funds after paying for housing (groceries, medicine, doctor visits, etc.). Additionally, the community worried about the costs of long-term care for older adults with fixed incomes who are ineligible for Medi-Cal. Youth mental health providers noted that mental health care costs can be a burden even for middle-income parents.

"Food insecurity is very present among the people living in the Bay Area. ... The homeless are a very small fraction of [who the food bank] serves. Most of the people served are working adults ... \$12 an hour is not enough. You cannot live on that, not in this area." -SERVICE PROVIDER

SOURCES

¹World Health Organization. (2018). The Determinants of Health.

World Health Organization. (2018). *Ine Determinants of Health*.
 Center on Budget and Policy Priorities. (2018). *Economic Security, Health Programs Reduce Poverty and Hardship, With Long-Term Benefits*.
 Gupta, R.P., de Wit, M.L., & McKeown, D. (2007). The Impact of Poverty on the Current and Future Health Status of Children. *Pediatric Child Health*. 12(8): 667–672.
 U.S. Census Bureau, American Community Survey. (2012–2016).
 Wilder D. (2016). Education Matters. *Career Outlook*. U.S. Bureau of Labor Statistics. March

⁵Vilorio, D. (2016). Education Matters. Career Outlook. U.S. Bureau of Labor Statistics, March 2016. ⁶California Department of Education. (2015–2016).

⁷Santa Clara County Public Health Department, Behavioral Risk Factor Survey. (2013–2014).

⁸Community Commons. https://www.communitycommons.org/chna/





Environment

What's the issue?

A healthy environment is critical to everyone's physical health and quality of life. Nearly 25% of all deaths and diseases worldwide can be attributed to environmental issues such as air, water, food, and soil contamination. Exposure to a poor environment can compound the problems of people whose health is already compromised. Any effort to improve overall health must consider environmental factors that may increase the likelihood of illness and disease. This includes climate change, which is projected to have an increasing impact on the spread of infectious diseases, and the severity of fires, floods, droughts, and other natural disasters. In 2017 and 2018, smoke from Northern California wildfires contributed significantly to the number of days where air quality reached unhealthy levels. The long-term effects of prolonged exposure to poor air quality can be severe: pollution is linked to premature death from lung cancer, chronic obstructive pulmonary disorder, and child acute respiratory infections.

What does the data show?

Statistics for the KFH-San José service area suggest that climate and the natural environment are issues of concern. Poor outdoor air quality can exacerbate asthma. Asthma prevalence among residents in the service area is 17%, compared with the state average of 15%.⁶ Asthma hospitalizations among Santa Clara County residents are also significantly higher than the state average for children/youth and older adults.⁷

Various environmental hazards surpass state averages. Natural disasters are also cause for concern: 95% percent more housing units within the special flood hazard area (SFHA) are at risk in the service area than the state average. Homelessness that may occur as a result of natural disasters can significantly impact health.⁸

continued >>

Environmental Hazards and Pollution

HEALTH NEED INDICATOR	STATE AVERAGE	SERVICE AREA
Drought Severity (days in drought conditions)	93%	94%
Flood Vulnerability (households in special flood hazard area)	4%	7%
Respiratory Hazard Index	2.2	2.5
Road Network Density (road miles per square mile)	2.0	3.8

Respiratory hazard scores over 1.0 indicate the presence of respiratory pollutants that can increase lifetime adverse health effects. / SOURCES: Drought: U.S. Drought Monitor, 2012–2014. Flood: Federal Emergency Management Agency, National Flood Hazard Layer, 2011. Road network density: Environmental Protection Agency, Smart Location Database, 2011. Respiratory index: Environmental Protection Agency, National Air Toxics Assessment, 2011.

KEY DISCOVERY


3.8

The miles of road per square mile of land in the KFH-San José service area is 90% higher than the state average. Road network density contributes to air pollution.

Some neighborhoods are more vulnerable to floods than others. Research shows that low-income residents are more likely than middle-income residents to live in high flood-hazard zones, probably because housing is more affordable in those areas.9

What does the community say? KFH-San José service area

residents and experts (who recently participated in a community health needs assessment sponsored by Kaiser Permanente) identified air quality, specifically pollution related to traffic, as a concern. The service area has significantly higher road network density and a greater proportion of people who drive to and from work alone than state averages. Particulates from traffic can contribute to asthma.



SOURCES

Office of Disease Prevention and Health Promotion. (2018). Environmental Health. ²Morris, G., & Saunders, P. (2017). The Environment in Health and Well-Being, Oxford Research Encyclopedias.

³U.S. Global Change Research Program. (2018). Fourth National Climate Assessment. ⁴Environmental Protection Agency. (2018). *Climate Action Benefits: Wildfire.*⁵World Health Organization. (2018). *Ambient Air Pollution: Health Impacts.*

⁶UCSF Center for Health Policy Research, California Health Interview Survey. (2014). ⁷California Office of Statewide Health Planning and Development, Patient Discharge Data, 2011.

⁸National Health Care for the Homeless Council. (2011). Care for the Homeless:

Comprehensive Services to Meet Complex Needs.

9Sarmiento, C., & Miller, T. E. (2006). Inequities in Flood Management Protection Outcomes. University of Minnesota Paper No. 379-2016-21673, American Agricultural Economic Association Meetings, 2006. High-income individuals are also more likely than middle-income individuals to live in flood zones, likely due to the "esthetic attributes of living next to water"; however, Sarmiento and Miller point out that they are also much more likely to be able to afford flood insurance. [©]Zone definitions:

Zone X (white): less than 1% annual chance flood hazard (moderate to low risk) / Zone X (yellow): between 0.2% and 1% annual chance flood hazard (moderate to low risk) / Zones A & AE (pink and salmon): 1% annual chance flood hazard (high risk) / Zone AH (red): 1% annual chance flood hazard, 1 to 3 feet (high risk) / Zone VE (blue): 1% or more annual chance flood hazard plus storm waves (high-risk coastal area) / Zones ANI, D, UNDES (gray): Undetermined but possible flood hazard / Diagonal blue stripes: Floodway Federal Emergency Management Agency. (1998). Managing Floodplain Development Through the NFIP, Appendix D.

"Morgan Hill hosted a chat with County Health about how land use impacts your future health and the speaker ... said that, for the first time, our next generation is going to die younger because people are not walking. ... What are we doing to encourage that kind of activity?" -HEALTH EXPERT





Healthy Eating & Active Living

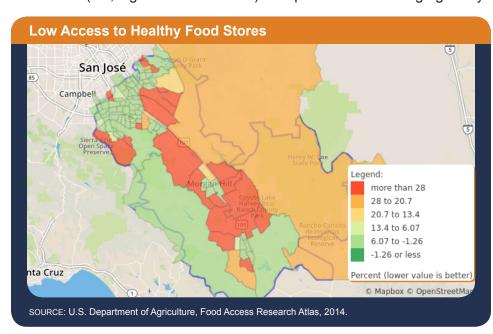
What's the issue?

Nearly two in five adults and one in five children in the U.S. are obese.¹ Being obese or overweight raises the risk for diabetes, hypertension, stroke, and cardio-vascular disease—some of the leading causes of preventable death.² Obesity also can contribute to poor mental health (anxiety, depression, low self-esteem), stigma, and social isolation.¹,³ Risk factors of obesity include an unhealthy diet, a sedentary lifestyle, underlying medical issues, family models, and social and economic factors.³ Obesity often co-exists with food insecurity (a lack of available financial resources for food at the household level)⁴,⁵ because "both are consequences of economic and social disadvantage." 6

Getting regular exercise can help reduce the risk of obesity and Type 2 diabetes, as well as cardiovascular disease, some cancers, and other physical issues. It also can help strengthen bones and muscles, prevent falls for older adults, and promote a longer life.^{7,8} Similarly, maintaining a healthy diet can help prevent high cholesterol and high blood pressure and lower the risks of obesity, osteoporosis, and dental cavities.⁹ For children and adolescents, a nutritious diet contributes to growth, bone development, and cognitive function.¹⁰ Yet many people do not follow the recommended food and exercise guidelines.

What does the data say?

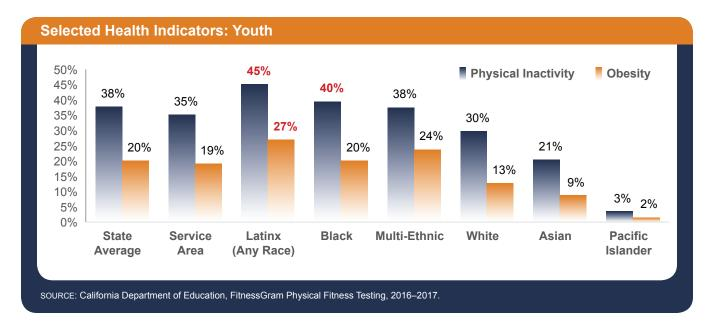
Concerns in the KFH-San José service area focused on diabetes, obesity, and low access to healthy food. The map below shows as a percent of population how census tracts in the KFH-San José service area compare with the state average of 13% low access (i.e., high relative distance) to supermarkets and large grocery stores.



continued >>

KEY DISCOVERY

per 10,000 people
There are nearly 25%
fewer grocers/produce
vendors in the KFHSan José service
area compared to the
statewide rate.¹⁰



Diabetes prevalence (9%) exceeds the California benchmark (8%), 11 and diabetes management among Medicare beneficiaries who are Black falls short of the state average (79%).¹² The overall obesity rate in the service area does not fail the benchmark, but the obesity rates among Black, Latinx, and multi-ethnic

residents in the service area are significantly higher than average.

What does the community say?

KFH-San José service area residents and local experts (who participated in a community health needs assessment sponsored by Kaiser Permanente) prioritized healthy eating and active living. Specifically, the community expressed concerns about diabetes, obesity, fitness, diet, and nutrition. A major theme was the cost of living and the consequent need for families to make hard choices about how to spend remaining funds (healthy food vs. medicine, doctor visits, etc.). Factors that contribute to diabetes and obesity, such as stress and the built environment, were also discussed.

"The biggest coping strategy for people who are food insecure is to go for cheap food. Cheap food is usually unhealthy food. .. We estimate that more than a third of the people we're serving have either diabetes or prediabetes."

SERVICE PROVIDER

SOURCES

²Centers for Disease Control and Prevention. (2018). *Overweight and Obesity.*²Centers for Disease Control and Prevention. (2016). *Childhood Obesity Causes and Consequences*. See also: Centers for Disease Control and Prevention. (2018). Adult Obesity Causes and Consequences. ³Feeding America. (2018). What Is Food Insecurity?

⁴U.S. Department of Agriculture, Economic Research Service. (2018). Definitions of Food Security.

⁵Food Research & Action Center. (2015). Food Insecurity and Obesity. ⁶The Mayo Clinic (2016). Exercise: 7 Benefits of Regular Physical Activity.

⁷Harvard Health Publishing/Harvard Medical School. (2013). Balance Training Seems to Prevent Falls, Injuries in Seniors.

⁸United States Department of Agriculture. (2016). Why Is It Important to Eat Vegetables? ⁹World Health Organization. (2018). Early Child Development: Nutrition and the Early Years.

¹⁰U.S. Census Bureau, County Business Patterns. (2015). UCLA Center for Health Policy Research, California Health Interview Survey. (2014).

¹²Dartmouth Atlas of Health Care. (2014).





Housing & Homelessness

What's the issue?

The U.S. Department of Housing and Urban Development defines housing as affordable when it costs no more than 30% of a household's annual income. The physical condition of a home, its neighborhood, and the cost of rent or mortgage are strongly associated with the health, well-being, educational achievement, and economic success of those who live inside. Spending more than that makes household less able to afford other necessities, such as food, clothing, transportation, and medical care.

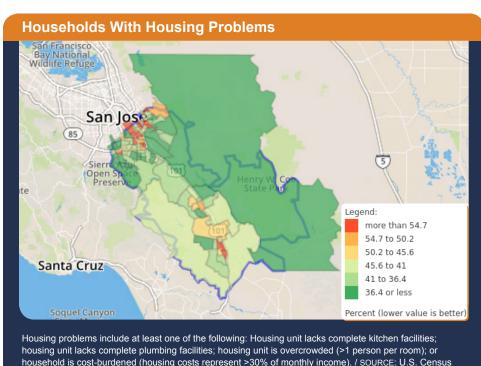
Poor health can lead to homelessness, and homelessness can lead to poor health.³ People without a home experience more health care issues, suffer from preventable illnesses at a greater rate, require longer hospital stays, and have a greater risk of premature death than their peers with a home.⁴ The average life expectancy for someone who lacks permanent housing is at least 25 years less than that of the average U.S. resident.⁵

What does the data show?

Bureau, American Community Survey, 2012–2016.

In the KFH-San José service area, housing concerns are prevalent (see community section, next page). The map shows that housing problems in the service area are concentrated in certain neighborhoods.

continued >>



KEY DISCOVERY

The number of people experiencing homelessness—15% of whom are children—recently increased in Santa Clara County.6

Most statistical data on housing meet state benchmarks, but at least two in five households is cost-burdened. Some neighborhoods and communities disproportionately experience housing challenges.

Poor housing quality—evidence of leaks, mold, and pests—is associated with asthma.8 The asthma prevalence among KFH-San José service area residents is 17%, higher than the state average of 15%.9 In addition, drinking water violations in the service area's community water systems were flagged as an issue. 10 This suggests that some residents may be faced with contaminated drinking water.

"If you're an older adult, you [thought you] would get your dream home in the suburbs and you could live there forever—that was the plan, right? But now ... with the market rates of homes, you can't afford to—you're house rich, cash poor." —COMMUNITY EXPERT

What does the community say?

Residents and local experts in the KFH-San José service area (who recently participated in a community health needs assessment sponsored by Kaiser Permanente) identified housing and homelessness as top priorities. The stress of high housing costs, including lack of affordable rent, emerged as a chief concern. The community noted that some vulnerable populations cannot afford local housing and may be experiencing either homelessness or housing instability as a result. Families have moved within or exited the area because of the rising costs of living. Service providers reported an increase in families seeking help from food banks and making difficult choices about how to spend remaining funds (healthy food, medicine, doctor visits, etc.). A health expert noted that a lack of stable housing can prolong recovery time from illnesses and surgical procedures.

SOURCES

¹Pew Trusts/Partnership for America's Economic Success. (2008). The Hidden Costs of the Housing Crisis. See also: The California Endowment. (2015). Zip Code or Genetic Code: Which Is a Better Predictor of Health?

²U.S. Department of Housing and Urban Development. (2018). Affordable Housing.
³National Health Care for the Homeless Council. (2011). Care for the Homeless: Comprehensive Services to Meet Complex Needs.

⁴O'Connell, J.J. (2005). Premature Mortality in Homeless Populations: A Review of the Literature.

Nashville, TN. National Health Care for the Homeless Council.

⁵National Coalition for the Homeless (2009). Health Care and Homelessness.

⁶Applied Survey Research. (2017). Santa Clara County Homeless Census & Survey, 2017 Comprehensive Report.

7U.S. Census Bureau, American Community Survey. (2012–2016).
 8Urban Institute. (2017). The Relationship Between Housing and Asthma Among School-Age Children.

⁹UCLA Center for Health Policy Research, California Health Interview Survey. (2014).

¹⁰University of Wisconsin's County Health Rankings, using data from the Environmental Protection Agency's Safe Drinking Water Information System. (2015)





Community & Family Safety

What's the issue?

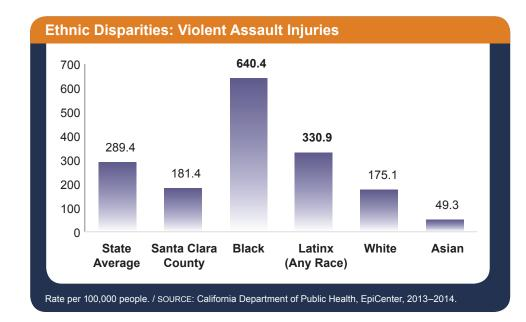
Crime, violence, and intentional injury are related to poorer physical and mental health for victims, perpetrators, and communities.¹ Crime in a neighborhood causes fear, stress, and mental health issues.² Beyond physical injury, victims of violence have a higher risk of depression, substance use, anxiety, reproductive health problems, and suicidal behavior than other people.³ Exposure to violence also has been linked to post-traumatic stress disorder, as well as a greater propensity to exhibit violent behavior oneself.⁴

What does the data show?

Although statistics related to safety in the KFH-San José service area are generally favorable compared to benchmarks, significant ethnic disparities exist. Data for Santa Clara County indicate that Black and Latinx residents are far more likely to be the victims of assaults resulting in injury and homicide than residents of other ethnic groups.

Substantiated child abuse in Santa Clara County is higher among children 0–5 than other age groups. Black families have greater rates of substantiated child abuse than families of other ethnicities.⁵ The data show that Black and Latinx residents of the KFH-San José service area are disproportionately affected by poverty,⁶ which research suggests may be correlated with abuse.⁷

continued >>



KEY DISCOVERY

22.8

The rate of rape per 100,000 people in Santa Clara County exceeds the state average of 21.0.8

The age-adjusted homicide rate in Santa Clara County is much lower than the state rate (2.8 per 100,000 people compared to 5.2 for California overall); however, homicide among the county's Black population is significantly higher (7.2 per 100,000).9

KFH-San José service area residents and local experts (who

What does the community say?

recently participated in a community health needs assessment sponsored by Kaiser Permanente) did not prioritize safety as a distinct need. However, the community focused heavily on behavioral health as a driver of violence and abuse. Concerns were raised about a lack of access to behavioral health prevention and intervention services, especially for people struggling financially. The discussions also touched on gangs, domestic violence, child abuse, teen intimate partner violence, sexual violence, and human trafficking. The lack of housing was mentioned in several instances as both a driver and a result of domestic violence (forcing people to leave their homes).

"People could say, 'Well, we're going to give you substance abuse treatment, and we're going to give you gang intervention treatment.' ... [Our clients say,] 'I need a job. If I have a job, I don't have time to hang out with the people in my gang." -SERVICE PROVIDER

Krug, E.G., Mercy, J.A., Dahlberg, L.L., & Zwi, A.B. (2002). The World Report on Violence and Health. *The Lancet*, *360*(9339), 1083–1088.

²Guite, H.F., Clark, C., & Ackrill, G. (2006). The Impact of the Physical and Urban Environment on Mental Well-Being. *Public Health*, *120*(12), 1117–1126.

³World Health Organization. (2017). *10 Facts About Violence Prevention*.

⁴Ozer, E.J., & McDonald, K.L. (2006). *Exposure to Violence and Mental Health Among Chinese American Urban Adolescents. Journal of Adolescent Health*, *39*(1), 73–79.

⁵Santa Clara County Public Health Department. (2017). Status of Children's Health: Santa Clara County 2016.

*Vood, D. (2003). Effect of Child and Family Poverty on Child Health in the United States.
*Pediatrics, 112 (Supplement 3), 707–711.

*Federal Bureau of Investigation, FBI Uniform Crime Reports. Additional analysis by the

National Archive of Criminal Justice Data. Accessed via the Inter-university Consortium for Political and Social Research. (2012–2014).

⁹California Department of Public Health, Death Public Use Data. (2010–2012).







Transportation & Traffic

What's the issue?

Motor vehicle crashes killed over 35,000 people and injured 2.5 million more across the U.S. in 2015. The major contributors to this type of bodily harm—drunken driving, distracted driving, speeding, and not using seat belts¹ —are preventable. Increases in road use and motor vehicle collisions go hand in hand.² Additionally, greater traffic congestion causes travel delays, more fuel consumption, and higher greenhouse gas emissions from vehicle exhaust.¹ Vehicle exhaust is a known risk factor for heart disease, stroke, asthma, and cancer. Thus, it is important to monitor the miles traveled by vehicles over time to understand the potentially adverse health consequences.³

The benefits of alternative transport such as walking or riding a bicycle include improving health, saving money by not purchasing or maintaining a car, and reducing impact on the environment. Combining alternative transport with traffic countermeasures can improve the community's health and reduce traffic-related injuries and deaths.

What does the data show?

Statistics suggest that traffic and transportation are concerns in the KFH-San José service area. The map below depicts how census tracts in the service area compare with the state average of 39.3% of commuters driving alone to work, an hour or more in each direction.

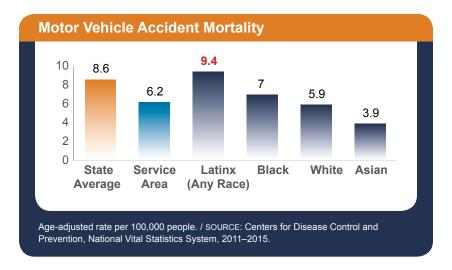
At 3.8 miles of road per square mile, the area's road network density is almost twice that of the average for the state (2.0), making the potential for congestion and pollution higher.

continued >>



KEY DISCOVERY

The percentage of motor vehicle crash deaths related to drunken driving in the KFH-San José service area is slightly higher than the state average.4



Among all ethnic groups in the KFH-San José service area, Latinx community members have the highest rate motor vehicle accident mortality. Similarly, Latinx residents in Santa Clara County are the most likely to die in a pedestrian accident (2.2 per 100,000 people, age-adjusted); this rate also exceeds the state pedestrian accident mortality rate (1.3).5

What does the community say?

KFH-San José service area residents and local experts (who recently participated in a community health needs assessment sponsored by Kaiser Permanente) expressed concerns about transportation and traffic, especially as these issues pertained to air pollution. They also mentioned transportation as a barrier to health care.

"If it's costing \$16 to \$20 to get a taxi to your primary care provider or the specialist, it adds up. And if you're low-income or on a *fixed-income* ... it becomes a really big barrier." -SERVICE PROVIDER

SOURCES

¹Webb, C.N. (2018, February). Motor Vehicle Traffic Crashes as a Leading Cause of Death in the United States, 2015. (Traffic Safety Facts Crash Stats. Report No. DOT HS 812 499). Washington, DC: National Highway Traffic Safety Administration. See also: Centers for Disease Control and Prevention. (2017). Motor Vehicle Safety: Cost Data and Prevention Policies.

²Cohen, P. (2014, October 8). Miles Driven and Fatality Rate: U.S. States, 2012. Sociological Images [web log].

³Health Matters in San Francisco. (2008). *Heavy Traffic Can Be Heartbreaking*.
⁴National Highway Traffic Safety Administration, Fatality Analysis Report System. (2011–2015).
⁵California Department of Public Health, Death Public Use Data. (2010–2012).



